# SFL TRANSITION NATIONAL OVERVIEW PACKET

**FY23** 

Final Draft
13 Dec 2023



## Contents

Introduction	5
Western Region	6
Alaska	7
Information on Soldiers Transitioned to Alaska (476)	8
Arizona	9
Information on Soldiers Transitioned to Arizona (1,336)	10
California	11
Information on Soldiers Transitioned to California (3,644)	12
Colorado	13
Information on Soldiers Transitioned to Colorado (2,356)	14
Hawaii	15
Information on Soldiers Transitioned to Hawaii (673)	16
Idaho	17
Information on Soldiers Transitioned to Idaho (246)	18
Montana	19
Information on Soldiers Transitioned to Montana (137)	20
New Mexico	21
Information on Soldiers Transitioned to New Mexico (333)	22
Nevada	23
Information on Soldiers Transitioned to Nevada (414)	24
Oregon	25
Information on Soldiers Transitioned to Oregon (380)	26
Utah	27
Information on Soldiers Transitioned to Utah (307)	28
Washington	29
Information on Soldiers Transitioned to Washington (2,333)	30

Midwestern Region	31
Illinois	33
Information on Soldiers Transitioned to Illinois (1,115)	34
Indiana	35
Information on Soldiers Transitioned to Indiana (785)	36
Iowa	37
Information on Soldiers Transitioned to Iowa (306)	38
Kansas	39
Information on Soldiers Transitioned to Kansas (998)	40
Kentucky	41
Information on Soldiers Transitioned to Kentucky (1,083)	
Michigan	43
Information on Soldiers Transitioned to Michigan (795)	44
Minnesota	45
Information on Soldiers Transitioned to Minnesota (340)	46
Missouri	47
Information on Soldiers Transitioned to Missouri (948)	48
Nebraska	49
Information on Soldiers Transitioned to Nebraska (209)	50
Ohio	51
Information on Soldiers Transitioned to Ohio (1,220)	52
Tennessee	53
Information on Soldiers Transitioned to Tennessee (2,451)	54
Wisconsin	55
Information on Soldiers Transitioned to Wisconsin (484)	56
Northeast Region	57
Connecticut	59
Information on Soldiers Transitioned to Connecticut (282)	60

Maine	61
Information on Soldiers Transitioned to Maine (141)	62
Maryland	63
Information on Soldiers Transitioned to Maryland (1,351)	64
Massachusetts	65
Information on Soldiers Transitioned to Massachusetts (507)	66
New Hampshire	67
Information on Soldiers Transitioned to New Hampshire (148)	68
New Jersey	69
Information on Soldiers Transitioned to New Jersey (666)	70
New York	71
Information on Soldiers Transitioned to New York (1,764)	72
Pennsylvania	73
Information on Soldiers Transitioned to Pennsylvania (1,152)	74
Virginia	75
Information on Soldiers Transitioned to Virginia (2,405)	76
West Virginia	77
Information on Soldiers Transitioned to West Virginia (199)	78
Southern Region	79
Alabama	81
Information on Soldiers Transitioned to Alabama (1,628)	82
Arkansas	83
Information on Soldiers Transitioned to Arkansas (308)	84
Florida	85
Information on Soldiers Transitioned to Florida (3,905)	86
Georgia	87
Information on Soldiers Transitioned to Georgia (3,951)	88
Louisiana	89

Information on Soldiers Transitioned to Louisiana (664)	90
Mississippi	91
Information on Soldiers Transitioned to Mississippi (373)	92
North Carolina	93
Information on Soldiers Transitioned to North Carolina (4,270)	94
Oklahoma	95
Information on Soldiers Transitioned to Oklahoma (897)	96
South Carolina	97
Information on Soldiers Transitioned to South Carolina (1,218)	98
Texas	99
Information on Soldiers Transitioned to Texas (9,392)	100
Contact/ Company Information	101

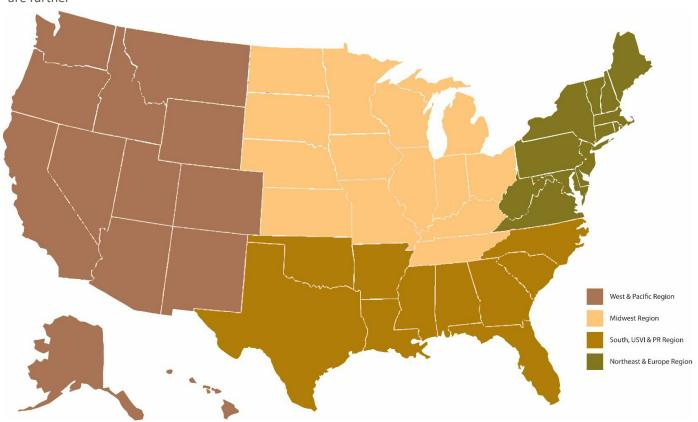
#### Introduction

SOLDIER FOR LIFE

Every year, roughly 62,000 Soldiers transition out of the Army\*. In order to better serve this population, the Soldier for Life Analytics and Research team conducts a thorough investigation on the demographics of those that transitioned back into the civilian population, state by state. While we cannot know with exact certainty the number of Soldiers in our sampling that relocated to, or remained in, these areas, this is currently the best tool we have to speculate about the population and location for post service residency. In addition to assessing where Soldiers planned on residing after service, we simultaneously evaluated where they entered from. Each state overview is broken down by how many Soldiers entered service from that state, how many stated an intent to return/stay in that state, and how many non-state natives planned on making that state their home. The data are further

broken down by those individuals who transitioned from an installation within the state and those who transitioned from another state. Demographics are also provided on the bottom of each page for all Soldiers who planned on going to or staying in the state. All data presented in the following analysis is derived strictly from transitioned Soldiers' DD-214s, which is populated from the Army's TRANSPROC system. Data pulled spans the 2022 fiscal year (FY22).

It is important to note that if there are less than 100 soldiers that transitioned to a state this review will not include that state.



<sup>\*</sup>Transition data only includes Soldiers within the Army's Active component and does account for National Guard or Reservists.

# **FY22 WEST**

Western Region

West Director LTC Raymond Willson West Deputy Director SFC Olajide Gamu



#### Alaska

EV23	Δla	cka

Total Army Records	59,535	
Total Soldiers Entered in AK	145	
Total from AK staying in AK	48	Loss of 97 Alaskans
Total Soldiers Transitioned to AK	476	Gain of 428 non-Alaskans

Entered in AK (145)	Transitioned from a base in AK Fort Wainwright 4(4/0) JB ELMENDORF-RICHARDSON 2(1/1)	6	Staying in AK Going to another state	5	1
	Transitioned from a base NOT in AK	139	Going to AK Going to another state	43	96
Did not enter in AK (59,390)	Transitioned from a base in AK	1,496	Staying in AK Going to another state	329	1,167
	Transitioned from a base NOT in AK	57,894	Going to AK Going to another state	99	57,795
			Total to Alaska	476	
			Total to another state		59,059

**AGE** 

226

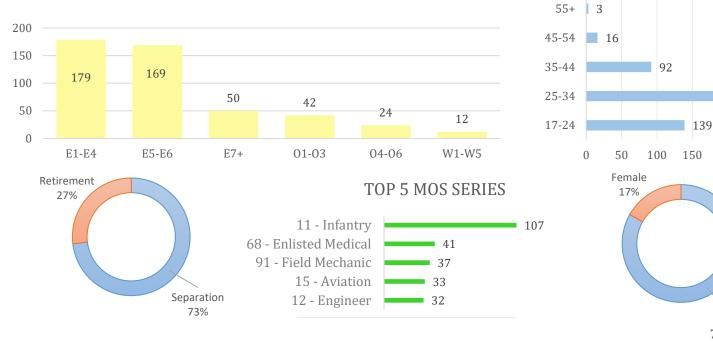
250

200

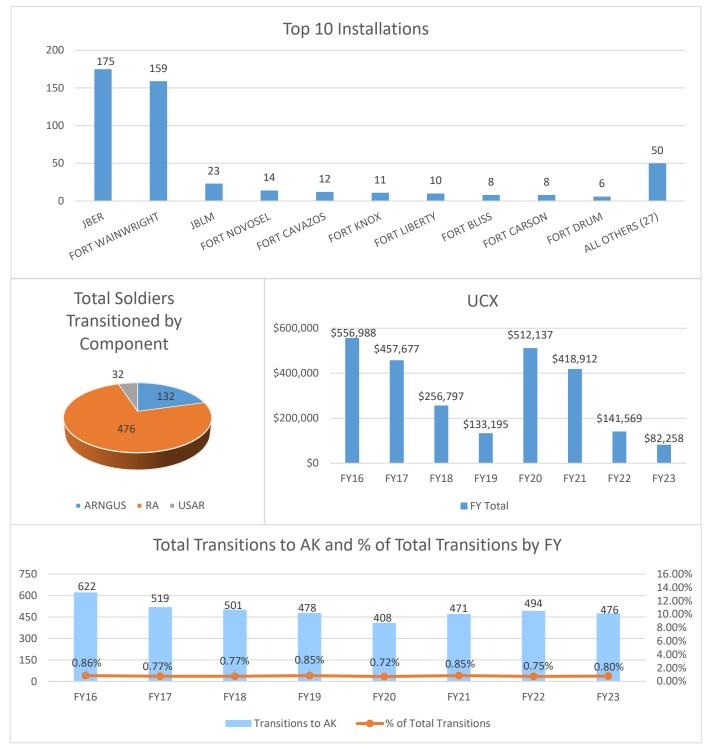
Male

83%





### Information on Soldiers Transitioned to Alaska (476)

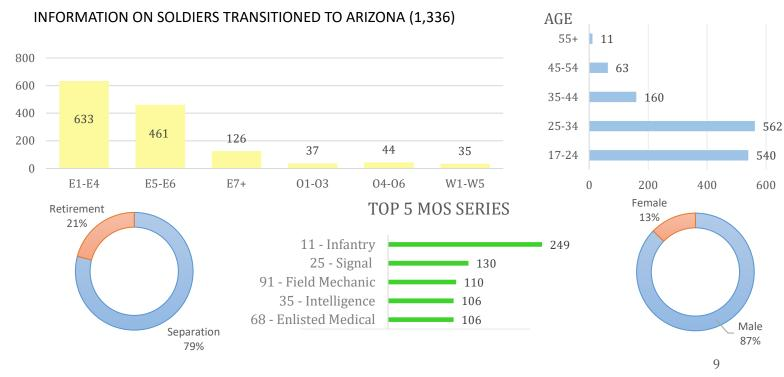


#### Arizona

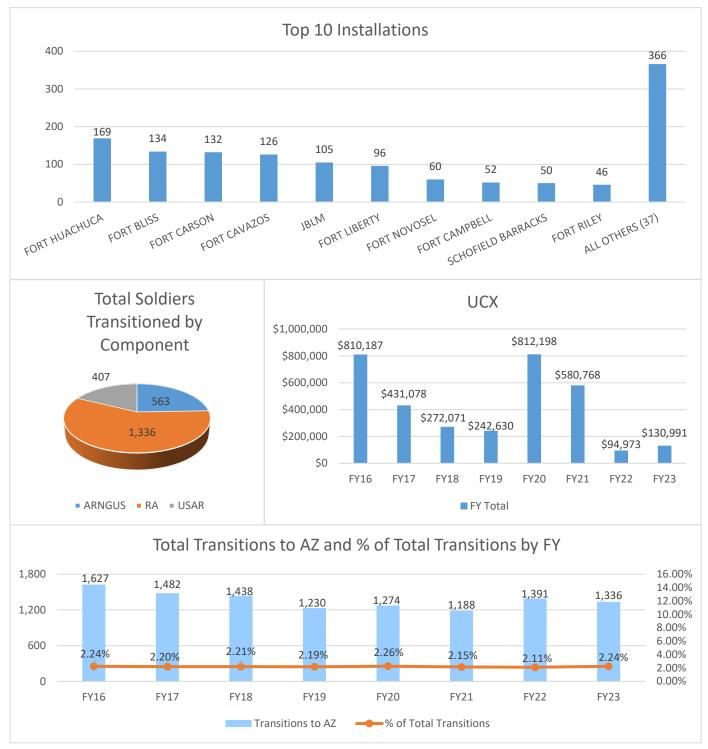
EV72	Arizona
FIZJ	ALIZULIA

Total Army Records	59,535	
Total Soldiers Entered in AZ	1,523	
Total from AZ staying in AZ	835	Loss of 688 Arizonans
Total Soldiers Transitioned to AZ	1,336	Gain of 501 non-Arizonans

Total Joidicis Transitioned to	TL 1,5	130	Gaill of 301 flori Alizonal	13	
Entered in AZ (1,523)	Transitioned from a base in AZ	33	Staying in AZ	29	
	Fort Huachuca 33(29/4)		Going to another state		4
	Transitioned from a base NOT in AZ	1,490	Going to AZ	806	
			Going to another state		684
Did not enter in AZ (58,012)	Transitioned from a base in AZ	286	Staying in AZ	140	
			Going to another state		146
	Transitioned from a base NOT in AZ	57,726	Going to AZ	361	
			Going to another state		57,365
			Total to Arizona	1,336	
			Total to another state		58,199



## Information on Soldiers Transitioned to Arizona (1,336)



#### California

<b>EV23</b>	Calife	rnia

**Total Army Records** 

Total Soldiers Entered in CA

Total from CA staying in CA Total Soldiers Transitioned		3,111 3,644	Loss of 2,797 Californians Gain of 533 non-Californians	S	
Entered in CA (5,908)	Transitioned from a base in CA Fort Irwin 196(158/38) Presidio of Monterey 20(15/5)	216	Staying in CA Going to another state	173	43
	Transitioned from a base NOT i	n CA 5,692	Going to CA Going to another state	2,938	2,754

59,535

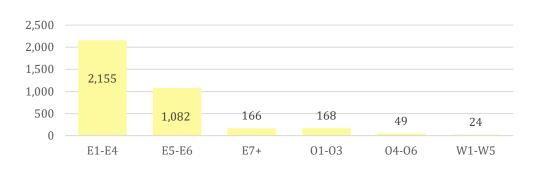
5,908

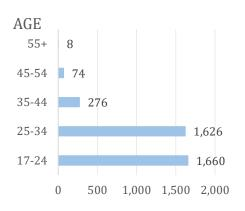
**Did not enter in CA (53,627)** Transitioned from a base in CA 548 Staying in CA 91 Going to another state

Going to another state 457
Transitioned from a base NOT in CA 53,079 Going to CA 442
Going to another state 52,637

Total to California 3,644
Total to another state 55,891

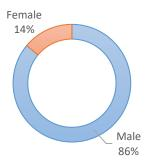
#### INFORMATION ON SOLDIERS TRANSITIONED TO CALIFORNIA (3,644)





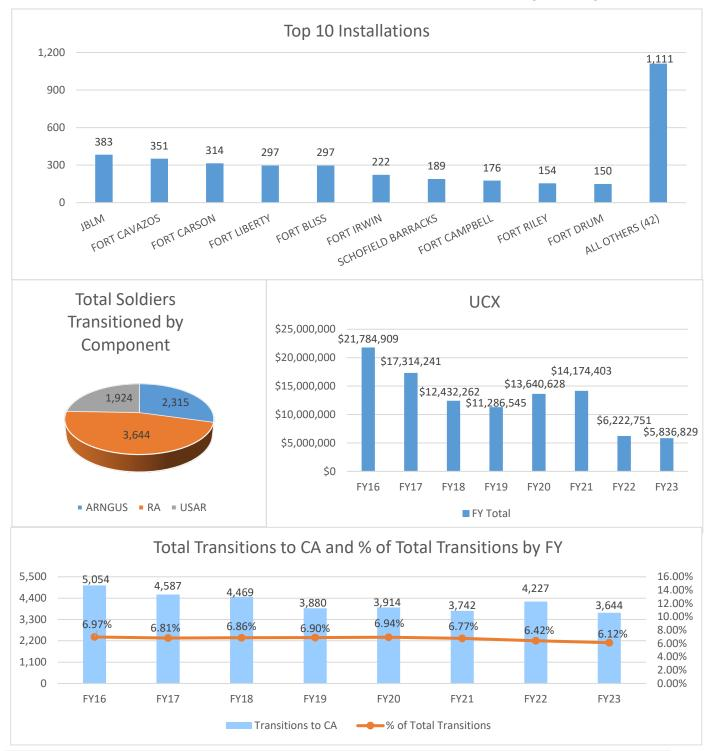






11

#### Information on Soldiers Transitioned to California (3,644)



#### Colorado

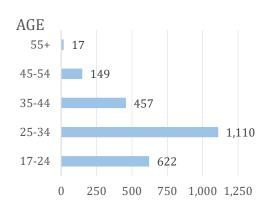
**FY23 Colorado** 

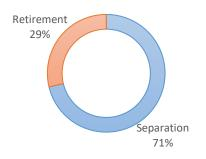
Total Army Records	59,535	
Total Soldiers Entered in CO	1,046	
Total from CO staying in CO	507	Loss of 539 Coloradans
Total Soldiers Transitioned to CO	2,356	Gain of 1,849 non-Coloradans

Entered in CO (1,046)	Transitioned from a base in CO Fort Carson 233(195/38)	233	Staying in CO Going to another state	195	38
	Transitioned from a base NOT in CO	813	Going to CO Going to another state	312	501
Did not enter in CO (58,489)	Transitioned from a base in CO	4,273	Staying in CO Going to another state	1,399	2,874
	Transitioned from a base NOT in CO	54,216	Going to CO Going to another state	450	53,766
			Total to Colorado  Total to another state	2,356	57,179

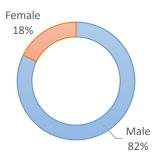
#### 1,000 800 600 830 870 303 400 184 117 200 51 1 0 E5-E6 E7+ 01-03 04-06 E1-E4 07 +W1-W5

INFORMATION ON SOLDIERS TRANSITIONED TO COLORADO (2,356)



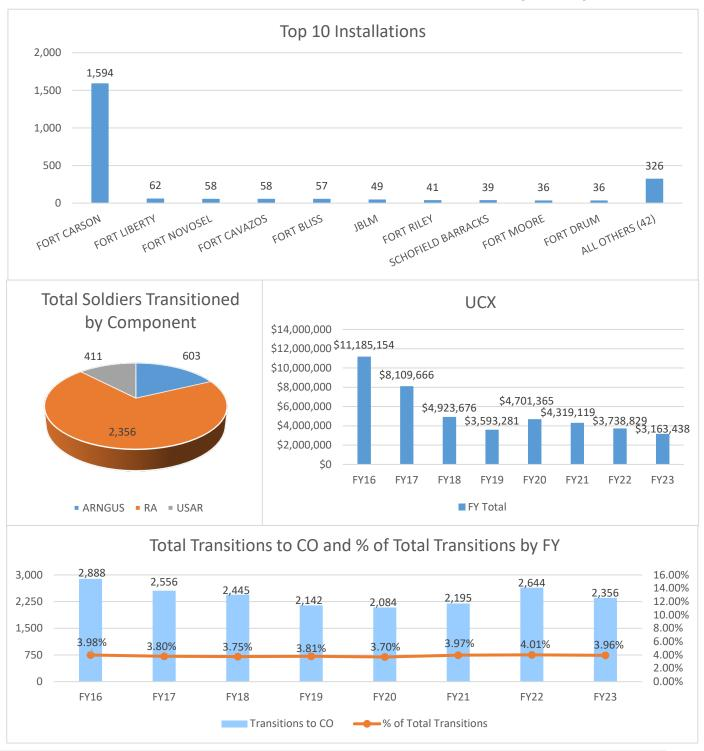






13

## Information on Soldiers Transitioned to Colorado (2,356)

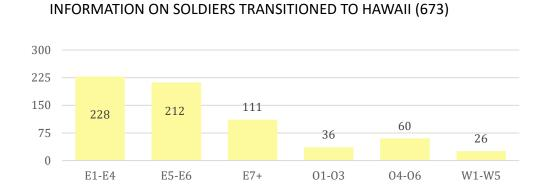


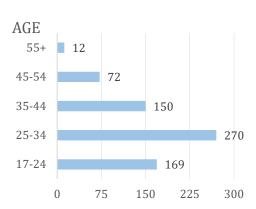
#### Hawaii

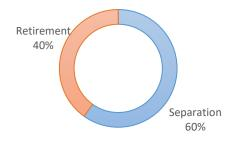
#### FY23 Hawaii

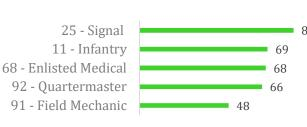
Total Army Records	59,535	
Total Soldiers Entered in HI	459	
Total from HI staying in HI	157	Loss of 302 Hawaiians
Total Soldiers Transitioned to HI	673	Gain of 516 non-Hawaiians

Entered in HI (459)	Transitioned from a base in HI	66	Staying in HI	49	
	Schofield Barracks 66(49/17)		Going to another state		17
	Transitioned from a base NOT in HI	393	Going to HI	108	
			Going to another state		285
Did not enter in HI (59,076)	Transitioned from a base in HI	2,139	Staying in HI	416	
			Going to another state		1,723
	Transitioned from a base NOT in HI	56,937	Going to HI	100	
			Going to another state		56,837
			Total to Hawaii	673	
			Total to another state		58,862

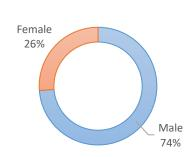




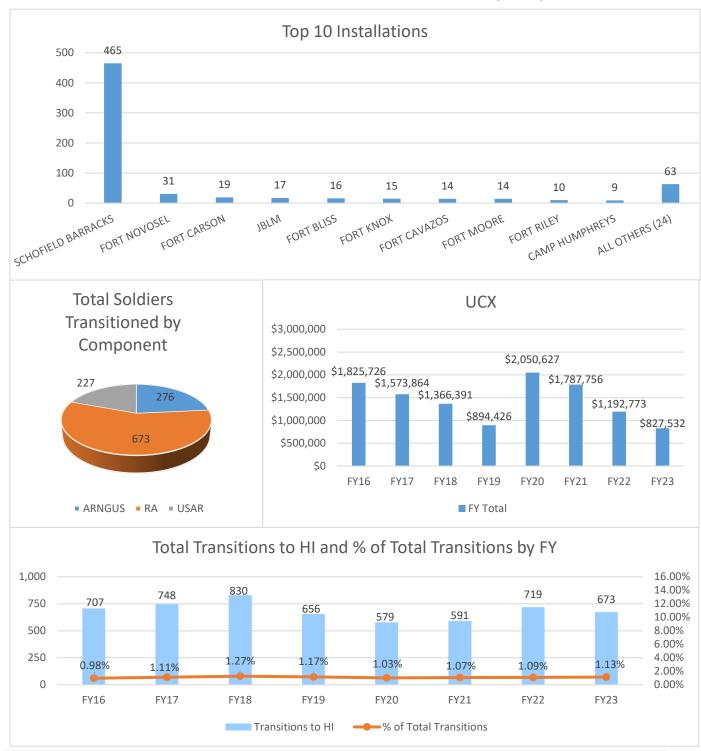




**TOP 5 MOS SERIES** 



### Information on Soldiers Transitioned to Hawaii (673)

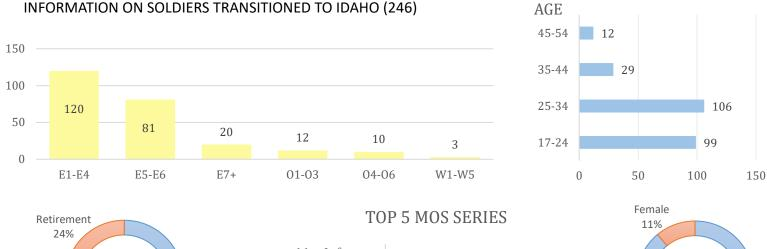


#### Idaho

EV/22	1.1.1.
FYZ3	Idaho

Total Army Records	59,535	
Total Soldiers Entered in ID	269	
Total from ID staying in ID	123	Loss of 146 Idahoans
Total Soldiers Transitioned to ID	246	Gain of 123 non-Idahoans

Entered in ID (269)	Transitioned from a base in ID	0	Staying in ID	0	
	N/A		Going to another state		0
	Transitioned from a base NOT in ID	269	Going to ID	123	
			Going to another state		146
Did not enter in ID (59,266)	Transitioned from a base in ID	0	Staying in ID	0	
			Going to another state		0
	Transitioned from a base NOT in ID	59,266	Going to ID	123	
			Going to another state		59,143
			Total to Idaho	246	
			Total to another state		59,289



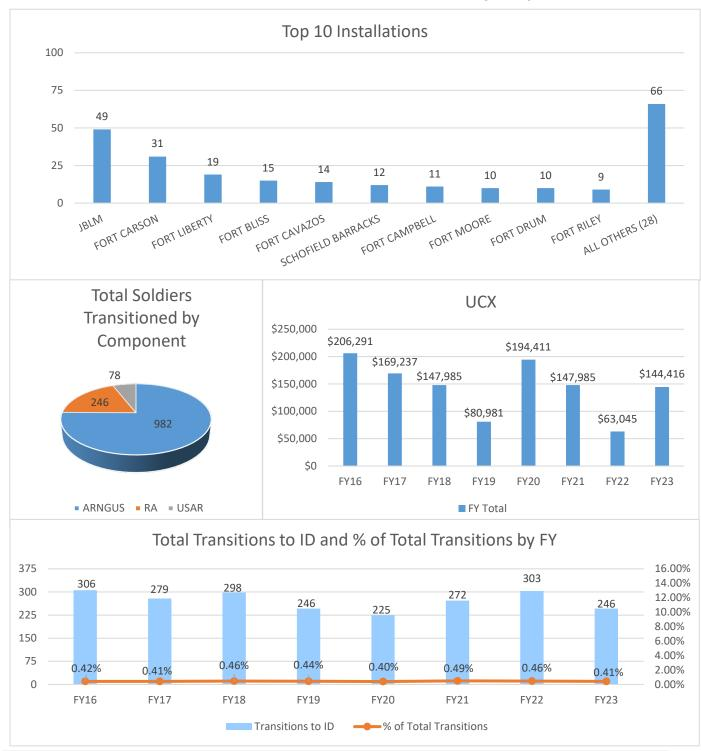


17

Male

89%

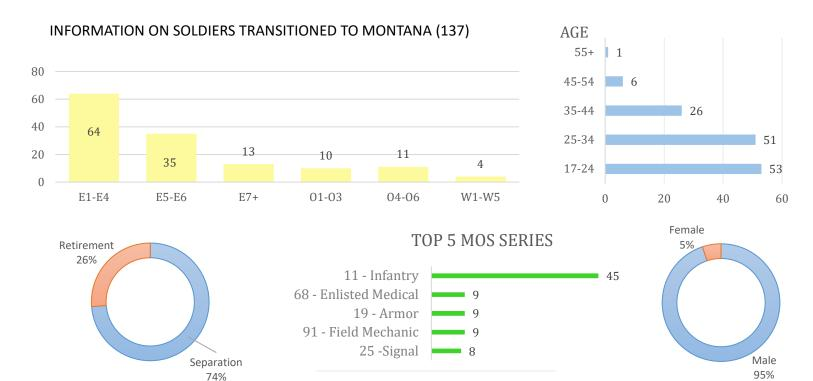
### Information on Soldiers Transitioned to Idaho (246)



#### Montana

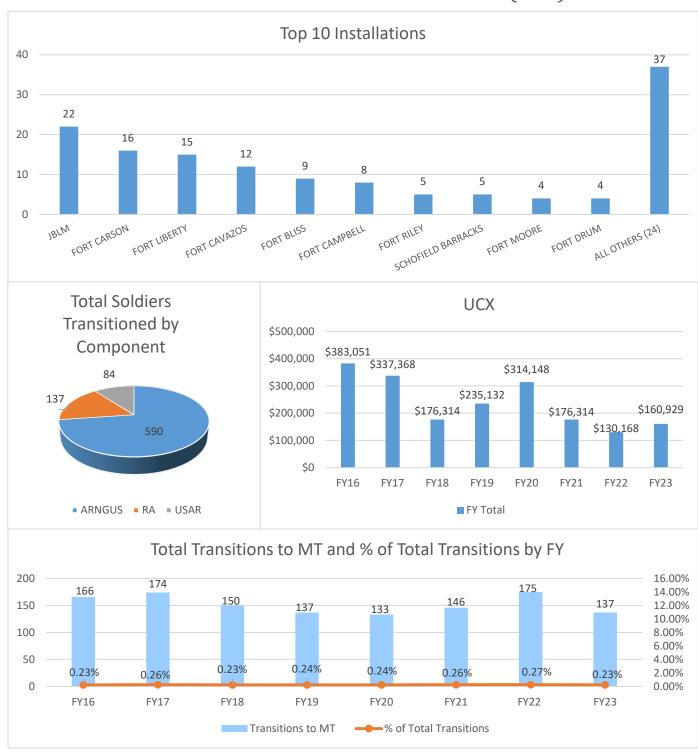
Total Army Records	59,535	
Total Soldiers Entered in MT	214	
Total from MT staying in MT	70	Loss of 144 Montanans
Total Soldiers Transitioned to MT	137	Gain of 67 non-Montanans

Entered in MT (214)	Transitioned from a base in MT	0	Staying in MT	0	
	N/A		Going to another state		0
	Transitioned from a base NOT in MT	214	Going to MT	70	
			Going to another state		144
Did not enter in MT (59,321)	Transitioned from a base in MT	0	Staying in MT	0	
			Going to another state		0
	Transitioned from a base NOT in MT	59,321	Going to MT	67	
			Going to another state		59,254
			<b>Total to Montana</b>	137	
			Total to another state		59,398



19

#### Information on Soldiers Transitioned to Montana (137)



#### New Mexico

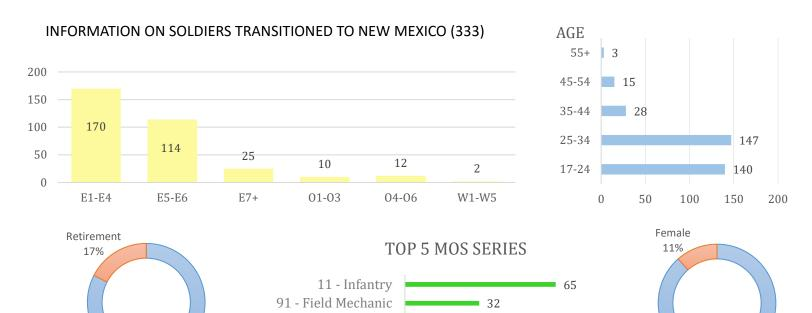
FY23 New Mexico
Total Army Records

Total Soldiers Entered in NM 342
Total from NM staying in NM 177 Loss of 165 New Mexicans

Total Soldiers Transitioned to NM 333 Gain of 156 non-New Mexicans

Entered in NM (342)	Transitioned from a base in NM N/A	0	Staying in NM Going to another state	0	0
	Transitioned from a base NOT in NM	342	Going to NM Going to another state	177	165
Did not enter in NM (59,193)	Transitioned from a base in NM	0	Staying in NM Going to another state	0	0
	Transitioned from a base NOT in NM	59,193	Going to NM Going to another state	156	59,037
			Total to New Mexico Total to another state	333	59,202

59,535



The above table and charts contain data extracted from the annual TRANSPROC report and is filtered to show Active Component Soldiers receiving either an Honorable or an Other than Honorable General Discharge. Some of the data in the above charts contain blank fields and may not reflect the Total number of Soldiers Transitioned to the state.

26

Male

89%

19 - Armor

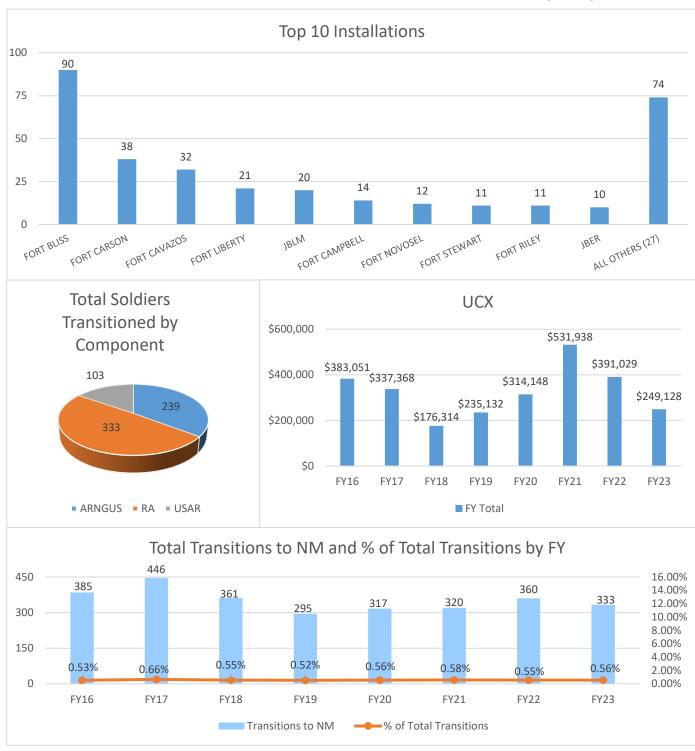
13 - Field Artillery

68 - Enlisted Medical

Separation

83%

## Information on Soldiers Transitioned to New Mexico (333)

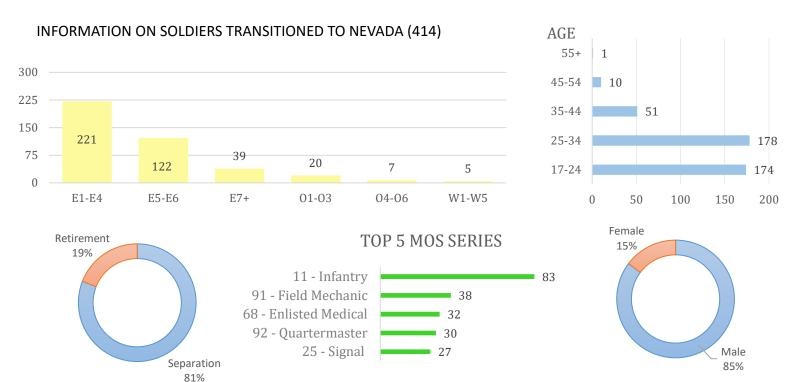


#### Nevada

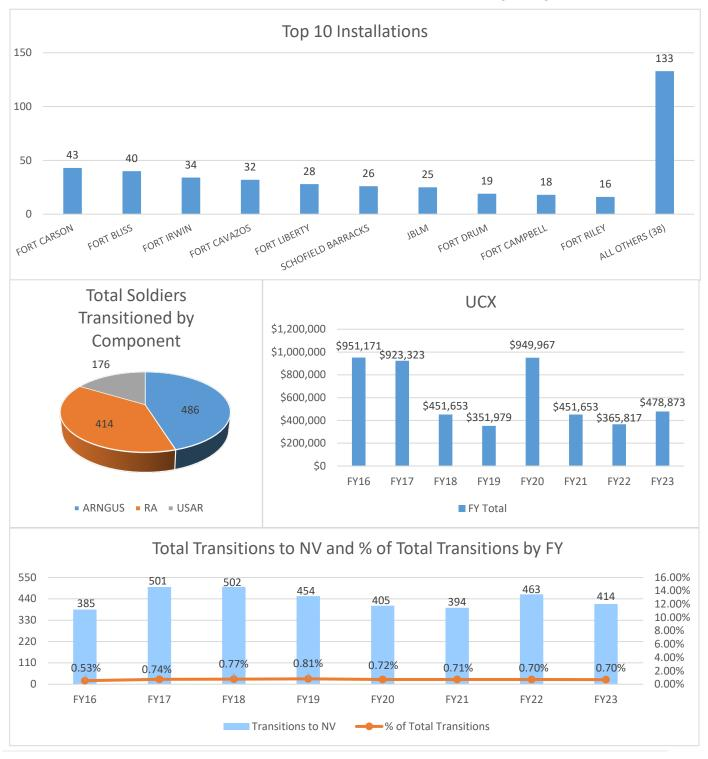
EV22	No	<i>1</i> 242	

Total Army Records	59,535	
Total Soldiers Entered in NV	249	
Total from NV staying in NV	146	Loss of 103 Nevadans
Total Soldiers Transitioned to NV	414	Gain of 268 non-Nevadans

Entered in NV (249)	Transitioned from a base in NV	0	Staying in NV	0	
	N/A		Going to another state		0
	Transitioned from a base NOT in NV	249	Going to NV	146	
			Going to another state		103
Did not enter in NV (59,286)	Transitioned from a base in NV	0	Staying in NV	0	
			Going to another state		0
	Transitioned from a base NOT in NV	59,286	Going to NV	268	
			Going to another state		59,018
			Total to Nevada	414	
			Total to another state		59,121



#### Information on Soldiers Transitioned to Nevada (414)



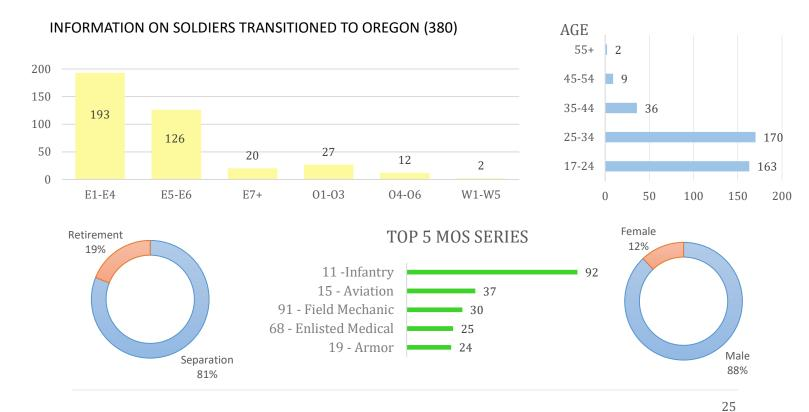
24

#### Oregon

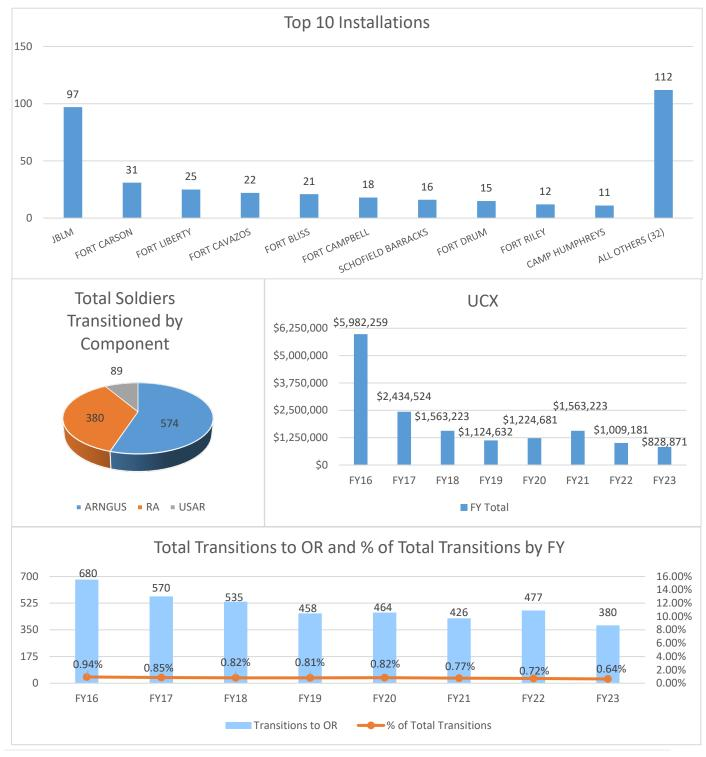
EV23	Oregon

Total Army Records	<b>59,535</b>	
Total Soldiers Entered in OR	602	
Total from OR staying in OR	245	Loss of 357 Oregonians
Total Soldiers Transitioned to OR	380	Gain of 135 non-Oregonians

Entered in OR (602)	Transitioned from a base in OR	0	Staying in OR	0	
	N/A		Going to another state		0
	Transitioned from a base NOT in OR	602	Going to OR	245	
			Going to another state		357
Did not enter in OR (58,933)	Transitioned from a base in OR	0	Staying in OR	0	
			Going to another state		0
	Transitioned from a base NOT in OR	58,933	Going to OR	135	
			Going to another state		58,798
			Total to Oregon	380	
			Total to another state		59,155



### Information on Soldiers Transitioned to Oregon (380)



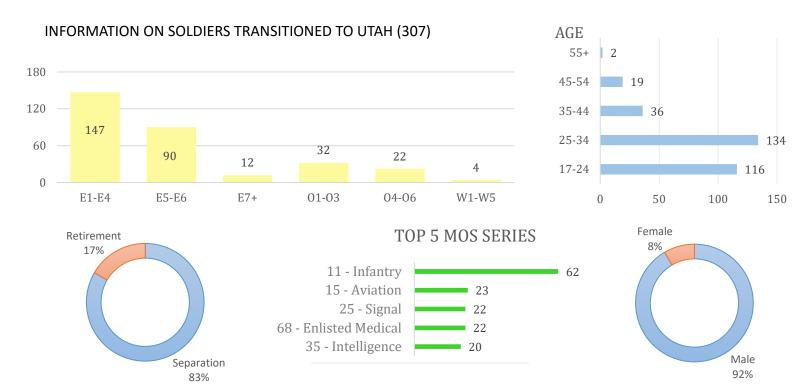
26

#### Utah

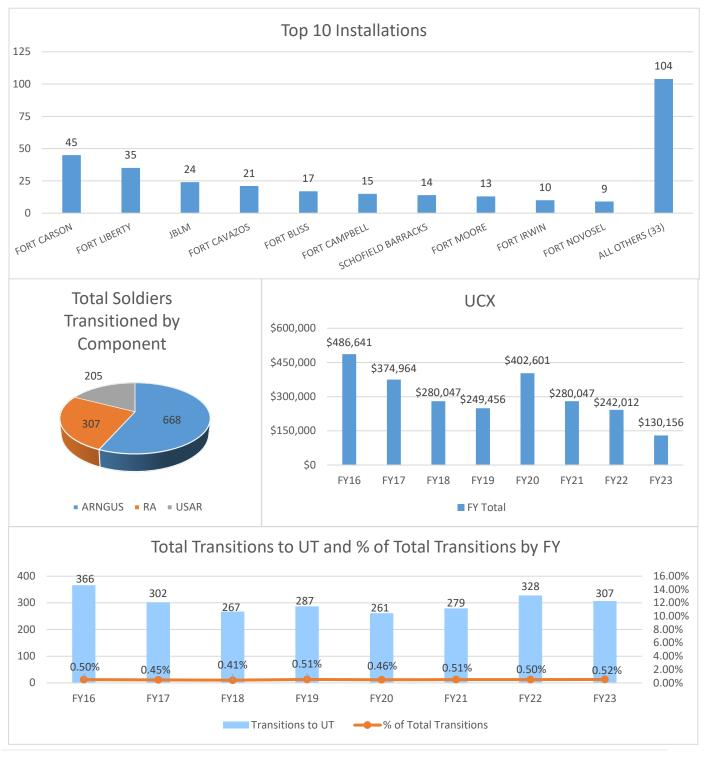
EV22	1	I+ah

Total Army Records	59,535	
Total Soldiers Entered in UT	518	
Total from UT staying in UT	193	Loss of 325 Utahans
Total Soldiers Transitioned to UT	307	Gain of 114 non-Utahans

Entered in UT (518)	Transitioned from a base in UT N/A	0	Staying In UT Going to another state	0	0
	Transitioned from a base NOT in UT	518	Going to UT Going to another state	193	325
Did not enter in UT (59,017)	Transitioned from a base in UT	0	Staying in UT Going to another state	0	0
	Transitioned from a base NOT in UT	59,017	Going to UT	114	50.000
			Going to another state  Total to Utah	307	58,903
			Total to orall  Total to another state	307	59,228



### Information on Soldiers Transitioned to Utah (307)



28

#### Washington

FY23	Washington	

Total Soldiers Entered in WA

**Total Army Records** 

Total from WA staying in WA			Loss of 590 Washingtonians	S	
Total Soldiers Transitioned to WA 2,333			Gain of 1,809 non-Washingtonians		
Entered in WA (1,114)	Transitioned from a base in WA	237	Staying in WA	202	
	JB Lewis-McChord 237(202/35)		Going to another state		35
	Transitioned from a base NOT in WA	877	Going to WA	322	
			Going to another state		555
Did not enter in WA (58,421)	Transitioned from a base in WA	4,037	Staying in WA	1,428	

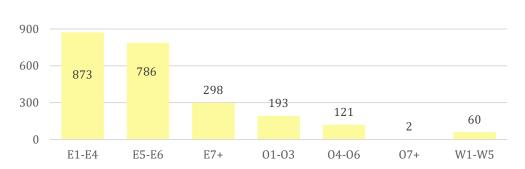
54,384

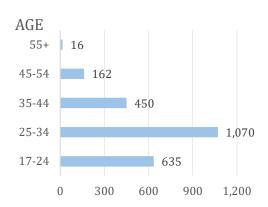
59,535

1,114

#### INFORMATION ON SOLDIERS TRANSITIONED TO WASHINGTON (2,333)

Transitioned from a base NOT in WA





2,609

54,003

57,202

381

2,333

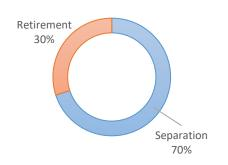
Going to another state


Going to another state

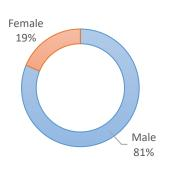
Total to another state

**Total to Washington** 

Going to WA

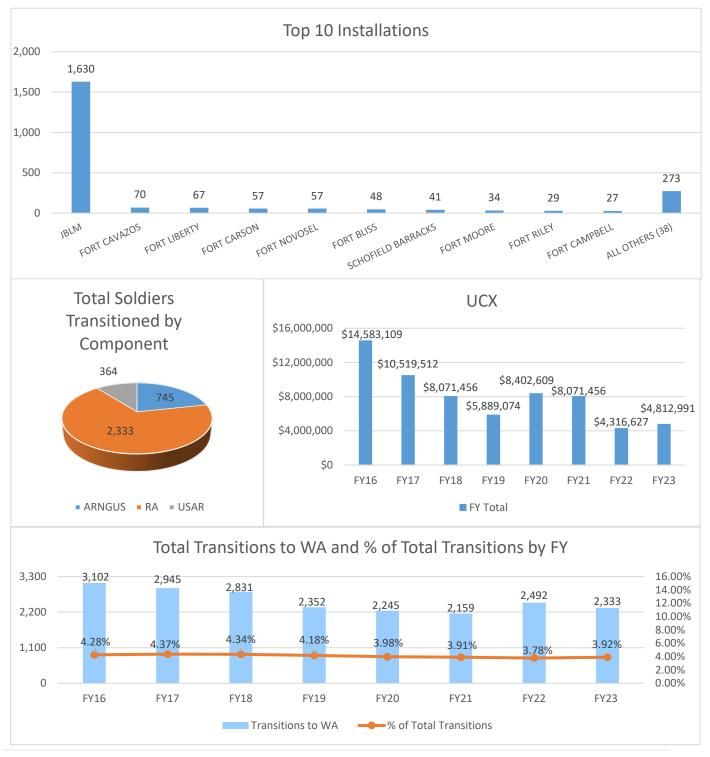






29

## Information on Soldiers Transitioned to Washington (2,333)



30

# **Midwestern Region**

Midwest Director LTC Joshua Ginn Midwest Deputy Director MSG James Wire

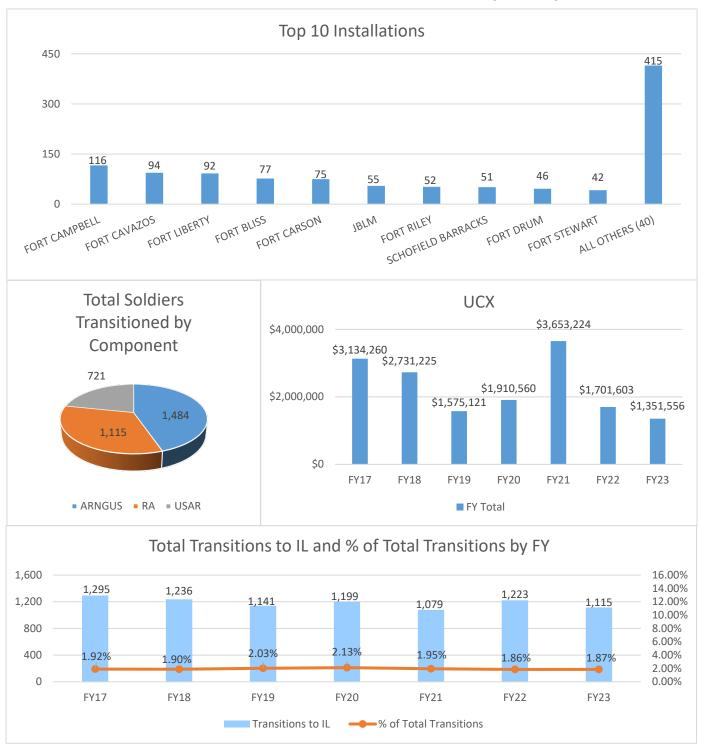


FY23 MIDWEST
PAGE INTENTIONALLY LEFT BLANK

#### Illinois

#### **FY23 Illinois** 59,535 **Total Army Records** Total Soldiers Entered in IL 1,170 Total from IL staying in IL 550 Loss of 620 Illinoisans Total Soldiers Transitioned to IL 1,115 Gain of 565 non-Illinoisans **Entered in IL (1,170)** Transitioned from a base in IL 0 Staying in IL 0 0 N/A Going to another state Transitioned from a base NOT in IL 1,170 Going to IL 550 620 Going to another state Did not enter in IL (58,365) Transitioned from a base in IL 0 Staying in IL 0 Going to another state Transitioned from a base NOT in IL 58,365 Going to IL 565 Going to another state 57,800 **Total to Illinois** 1,115 Total to another state 58,420 **AGE** INFORMATION ON SOLDIERS TRANSITIONED TO ILLINOIS (1,115) 55+ 3 800 45-54 29 600 35-44 400 629 25-34 445 200 86 60 17-24 529 34 8 298 0 0 200 400 600 E1-E4 E5-E6 E7+ 01-03 04-06 W1-W5 Female 13% **TOP 5 MOS SERIES** Retirement 17% 11 Infantry 13 Field Artillery 92 Quartermaster 88 91 Mechanics Separation Male 12 Engineer 83% 87%

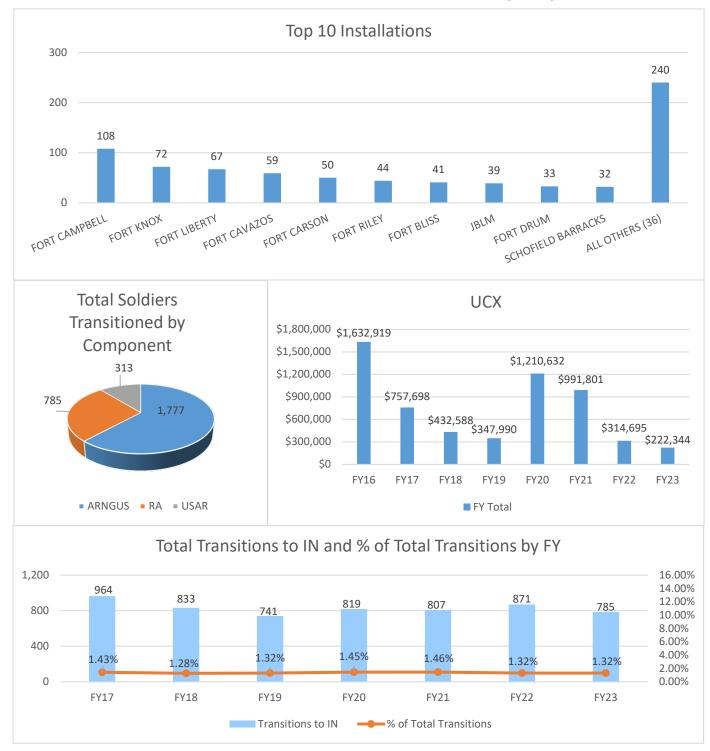
#### Information on Soldiers Transitioned to Illinois (1,115)



#### Indiana

FY23 Indiana Total Army Records Total Soldiers Entered Total from IL staying in Total Soldiers Transition		59,535 777 414 785		Loss of 363 Indianans Gain of 371 non-Indiana	ins		
Entered in IN (777)		Transitione N/A	d from a base	in IN	0	Staying in IN Going to another state	0 0
	Transitione	d from a base	NOT in IN	777	Going to IN Going to another state	414 363	
Did not enter in IN (58,758)		Transitioned from a base in IN			0	Staying in IN	0
	Transitioned from a base NOT in IN			58,758	Going to another state Going to IN	0 371	
					Going to another state	58,387	
					Total to Indiana  Total to another state	785 58,750	
INFORMATION (	ON SOLE	DIERS TRANS	SITIONED TO	INDIANA (7	85)	AGE 55+ 3 45-54 25	101
300 — 419						25-34	283
150 —	218	75	41	20	12	17-24	373
0 — E1-E4	E5-E6	E7+	01-03	04-06	W1-W5	0 100	200 300 400 500
Retirement 21%		Separation 79%		Armor echanic	69 60 54 46	יחודכ	Male 90%

# Information on Soldiers Transitioned to Indiana (785)

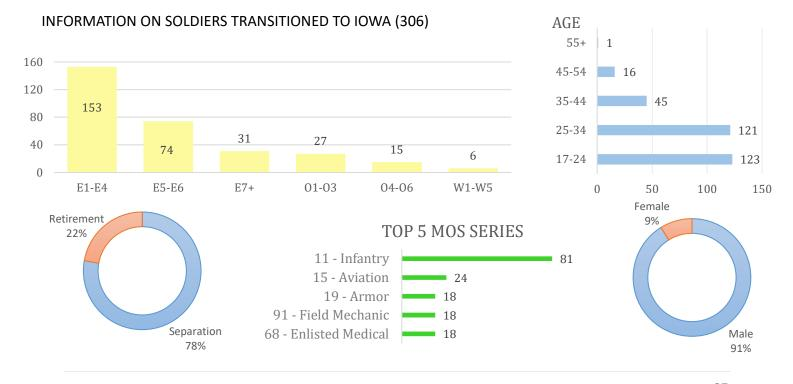


#### Iowa

FY23	10,,,0
FY/3	เกพล

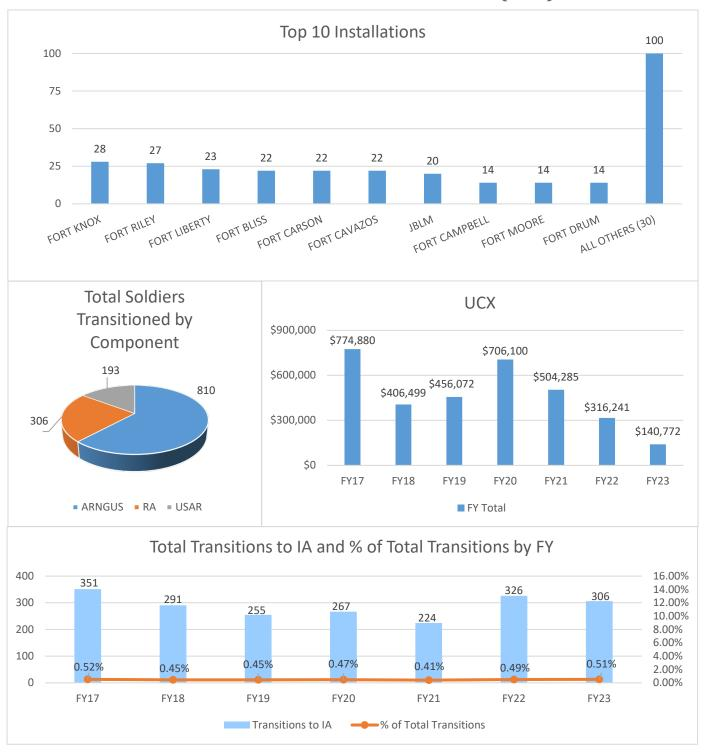
Total Army Records	59,535	
Total Soldiers Entered in IA	347	
Total from IA staying in IA	172	Loss of 175 lowans
Total Soldiers Transitioned to IA	306	Gain of 134 non-lowans

Entered in IA (347)	Transitioned from a base in IA N/A	0	Staying in IA Going to another state	0	0
	Transitioned from a base NOT in IA	347	Going to IA Going to another state	172	175
Did not enter in IA (59,188)	Transitioned from a base in IA	0	Staying in IA Going to another state	0	0
	Transitioned from a base NOT in IA	59,188	Going to IA Going to another state	134	59,054
			Total to lowa Total to another state	306	59,229



37

### Information on Soldiers Transitioned to Iowa (306)



#### Kansas

FY23 Kansas	
Total Army Records	59,535
Total Soldiers Entered in KS	99

Total from KS staying in KS

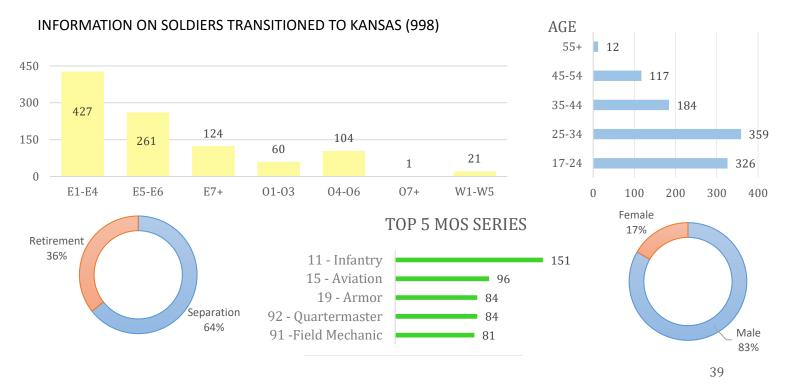
Total Soldiers Transitioned to KS

35

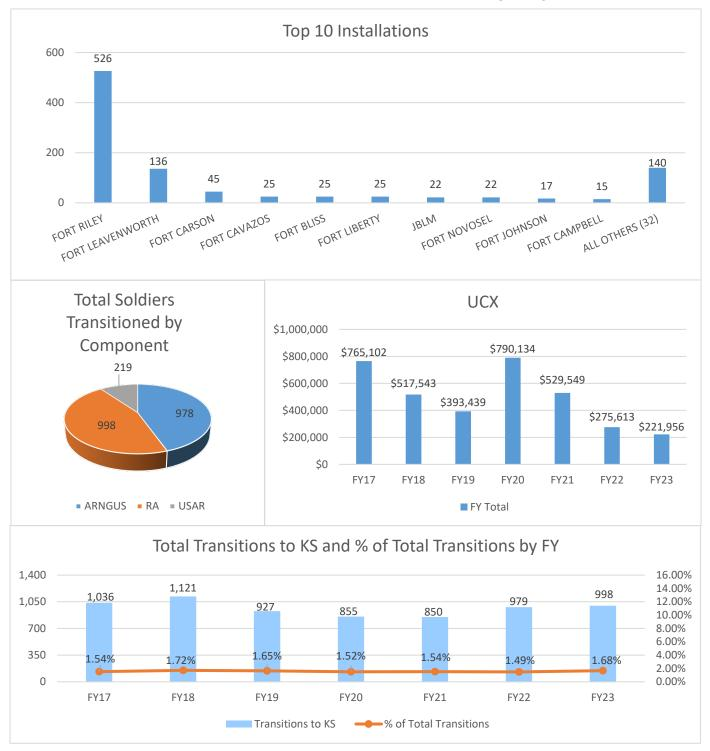
Loss of 64 Kansans

Gain of 963 non-Kansans

Entered in KS (99)	Transitioned from a base in KS	14	Staying in KS	10	
	Fort Riley 10(8/2)		Going to another state		4
	Fort Leavenworth 4(2/2)				
	Transitioned from a base NOT in KS	85	Going to KS	25	
			Going to another state		60
Did not enter in KS (59,436)	Transitioned from a base in KS	2,689	Staying in KS	652	
			Going to another state		2,037
	Transitioned from a base NOT in KS	56,747	Going to KS	311	
			Going to another state		56,436
			Total to Kansas	998	
			Total to another state		58,537



# Information on Soldiers Transitioned to Kansas (998)



# Kentucky

EV22 Vantualis	
FY23 Kentucky	

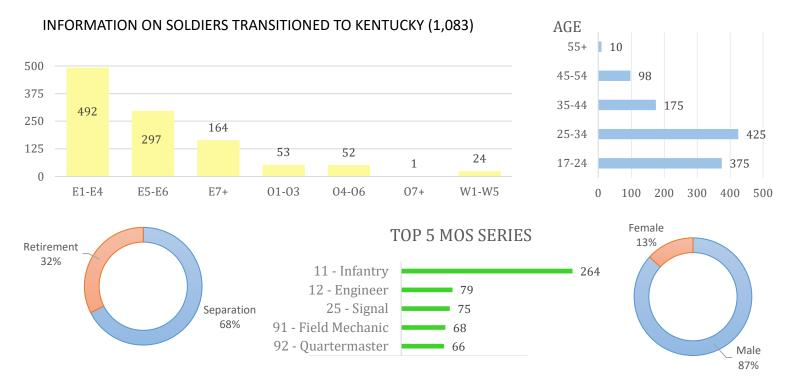
**Total Army Records** 

Total Soldiers Entered in KY

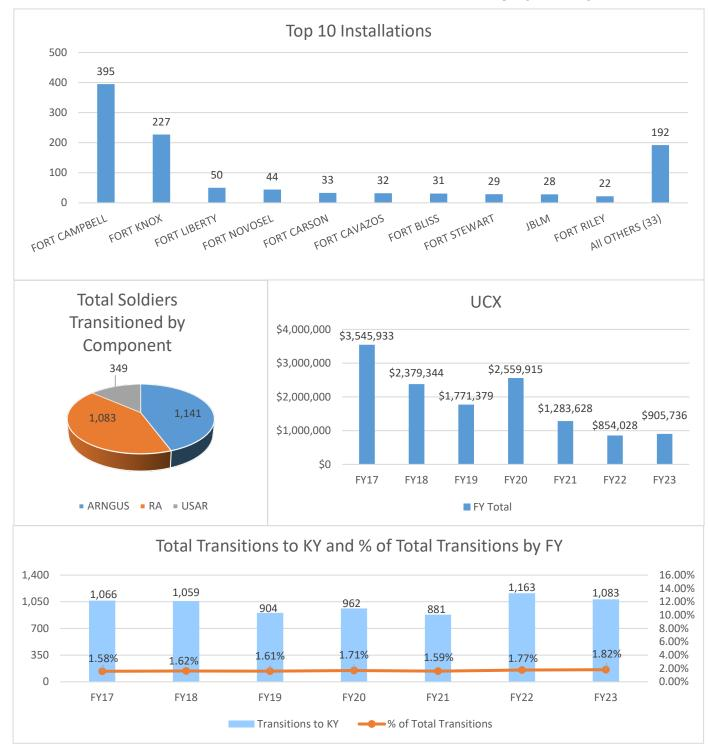
Total from KY staying in KY	202		Loss of 538 Kentuckians		
Total Soldiers Transitioning to	KY 1,083		Gain of 881 non-Kentuckians		
Entered in KY (740)	Transitioned from a base in KY	139	Staying in KY	69	
	Fort Campbell 112(49/63)		Going to another state		70
	Fort Knox 27(20/7)				
	Transitioned from a base NOT in KY	601	Going to KY	133	
			Going to another state		468
Did not enter in KY (58,795)	Transitioned from a base in KY	5,141	Staying in KY	553	
			Going to another state		4,588
	Transitioned from a base NOT in KY	53,654	Going to KY	328	
			Going to another state		53,326
			Total to Kentucky	1,083	
			Total to another state		58,452

59,535

740



# Information on Soldiers Transitioned to Kentucky (1,083)



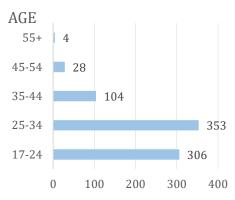
# Michigan

			_
FY23	М	ich	igan

Total Army Records	59,535	
Total Soldiers Entered in MI	1,053	
Total from MI staying in MI	563	Loss of 490 Michiganians
Total Soldiers Transitioned to MI	795	Gain of 232 non-Michiganians

Entered in MI (1,053)	Transitioned from a base in MI	0	Staying in MI	0	
	N/A		Going to another state		0
	Transitioned from a base NOT in MI	1,053	Going to MI	563	
			Going to another state		490
Did not enter in MI (58,482)	Transitioned from a base in MI	0	Staying in MI	0	
			Going to another state		0
	Transitioned from a base NOT in MI	58,482	Going to MI	232	
			Going to another state		58,250
			Total to Michigan	795	
			Total to another state		58,740



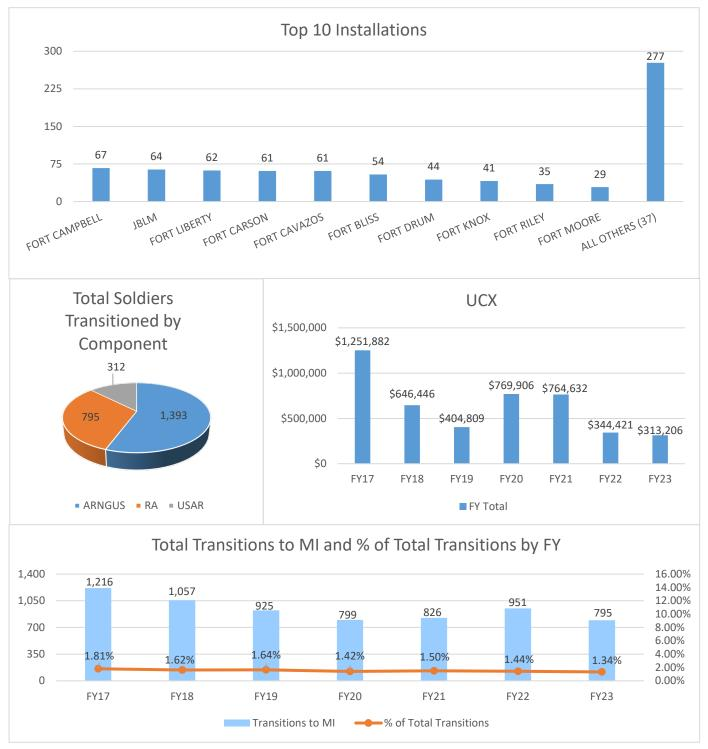




43

Male 89%

# Information on Soldiers Transitioned to Michigan (795)



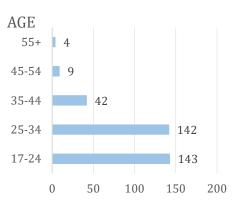
#### Minnesota


<b>EV</b> /22		
FY/3	Minnesota	

Total Army Records	59,535	
Total Soldiers Entered in MN	407	
Total from MN staying in MN	205	Loss of 202 Minnesotans
Total Soldiers Transitioned to MN	340	Gain of 135 non-Minnesotans

Entered in MN (407)	Transitioned from a base in MN N/A	0	Staying in MN Going to another state	0	0
	Transitioned from a base NOT in MN	407	Going to MN Going to another state	205	202
Did not enter in MN (59,128)	Transitioned from a base in MN	0	Staying in MN Going to another state	0	0
	Transitioned from a base NOT in MN	59,128	Going to MN Going to another state	135	58,993
			Total to Minnesota Total to another state	340	59,195

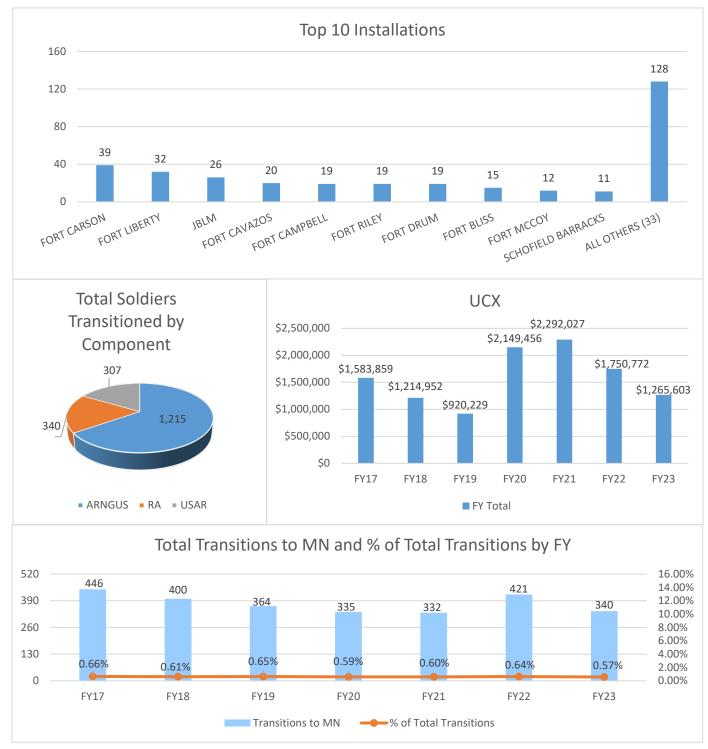






45

# Information on Soldiers Transitioned to Minnesota (340)



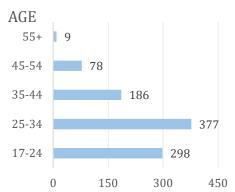
#### Missouri

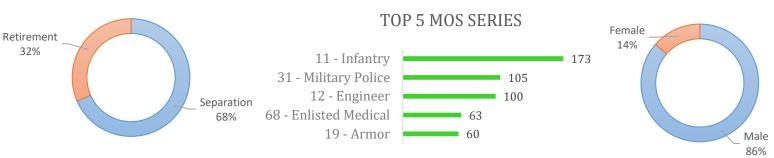
#### FY23 Missouri

Total Army Records	59,535	
Total Soldiers Entered in MO	1,805	
Total from MO staying in MO	501	Loss of 1,304 Missourians
Total Soldiers Transitioned to MO	948	Gain of 447 non-Missourians

Entered in MO (1,805)	Transitioned from a base in MO Fort Leonard Wood 53(34/19)	53	Staying in MO Going to another state	34	19
	Transitioned from a base NOT in MO	1,752	Going to MO Going to another state	467	1,285
Did not enter in MO (57,730)	Transitioned from a base in MO	513	Staying in MO Going to another state	174	339
	Transitioned from a base NOT in MO	57,217	Going to MO Going to another state	273	56,944
			Total to Missouri Total to another state	948	58,587

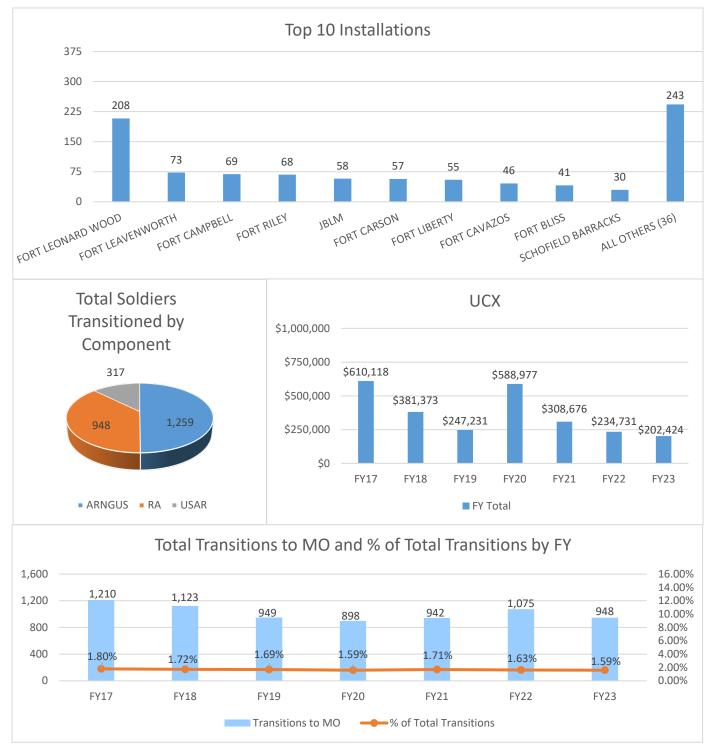






47

# Information on Soldiers Transitioned to Missouri (948)



#### Nebraska

#### FY23 Nebraska 59,535 **Total Army Records** Total Soldiers Entered in NE 265 Total from NE staying in NE 139 Loss of 126 Nebraskans **Total Soldiers Transitioned to NE** 209 Gain of 70 non-Nebraskans Entered in NE (265) Transitioned from a base in NE 0 Staying in NE 0 0 N/A Going to another state Transitioned from a base NOT in NE 265 Going to NE 139 126 Going to another state Did not enter in NE (59,270) Transitioned from a base in NE 0 Staying in NE 0 0 Going to another state Transitioned from a base NOT in NE 70 59,270 Going to NE 59,200 Going to another state **Total to Nebraska** 209 Total to another state 59,326 **AGE** INFORMATION ON SOLDIERS TRANSITIONED TO NEBRASKA (209) 55+ 1 125 45-54 6 100 35-44 30 75 109 50 25-34 78 64 15 12 25 8 1 17-24 94 E1-E4 E5-E6 E7+ 01-03 04-06 W1-W5 0 30 90 120 60 Female Retirement 10% 21% **TOP 5 MOS SERIES**

The above table and charts contain data extracted from the annual TRANSPROC report and is filtered to show Active Component Soldiers receiving either an Honorable or an Other than Honorable General Discharge. Some of the data in the above charts contain blank fields and may not reflect the total number of Soldiers transitioned to the state

21

11

Male

90%

11 - Infantry 91- Field Mechanic

19 - Armor

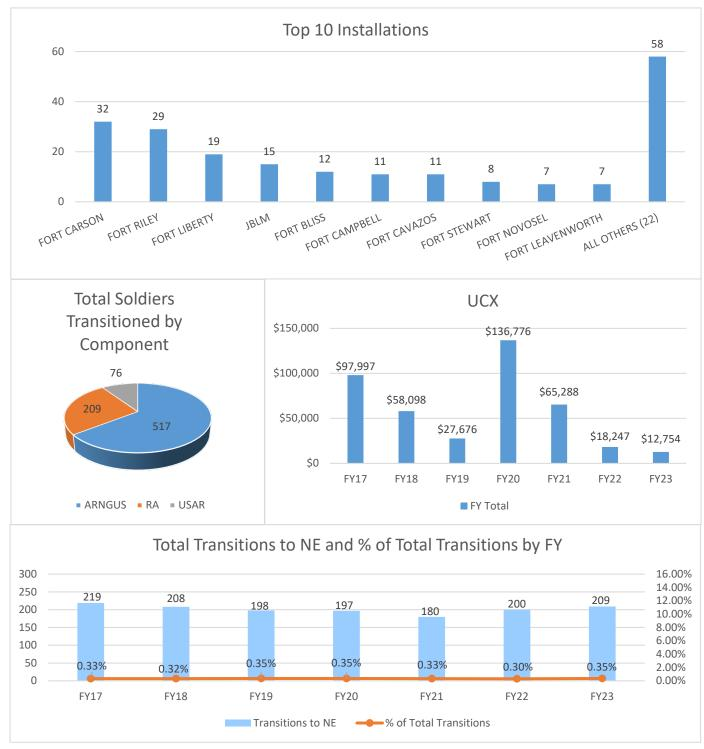
13 - Field Artillery

35 - Intelligence

Separation

79%

# Information on Soldiers Transitioned to Nebraska (209)



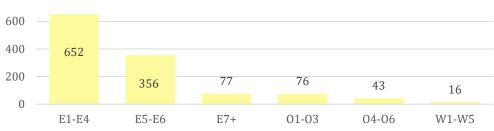
#### Ohio

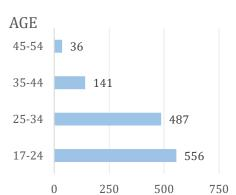
<b>FY23</b>	Ohio	

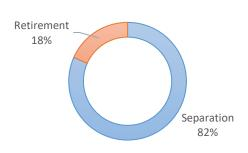
Total Army Records	59,535	
Total Soldiers Entered in OH	1,836	
Total from OH staying in OH	925	Loss of 911 Ohioans
Total Soldiers Transitioned to OH	1,220	Gain of 295 non-Ohioans

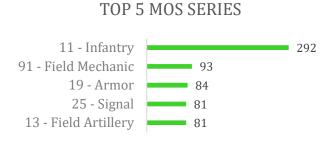
Entered in OH (1,836) Transitioned from a base in OH 0 Staying in OH 0 0 N/A Going to another state Transitioned from a base NOT in OH 1,836 Going to OH 925 911 Going to another state Did not enter in OH (57,699) Transitioned from a base in OH 0 Staying in OH 0 Going to another state 0 Transitioned from a base NOT in OH 57,699 295 Going to OH Going to another state 57,404 **Total to Ohio** 1,220 Total to another state 58,315

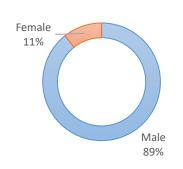






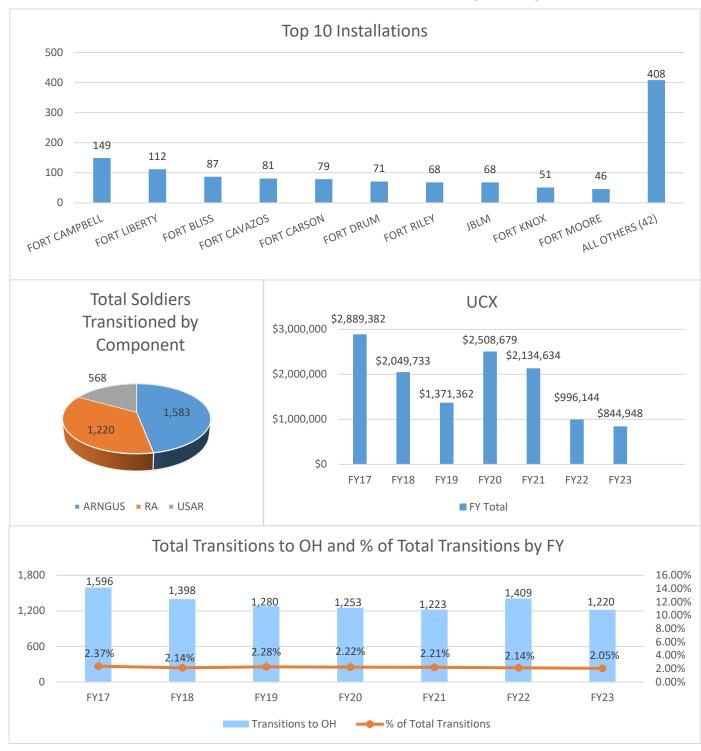






51

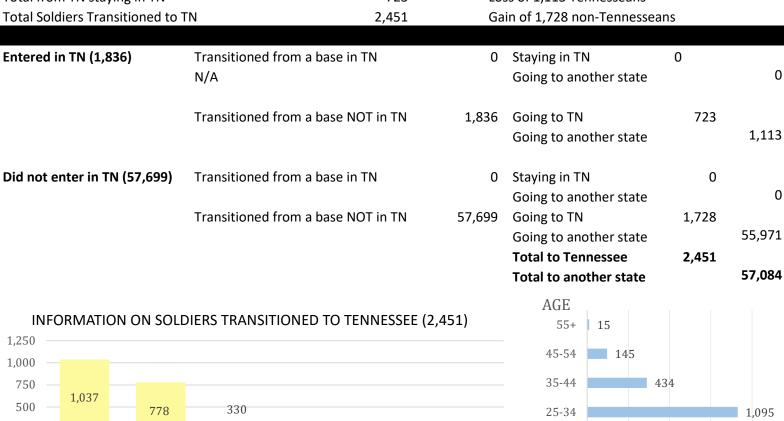
# Information on Soldiers Transitioned to Ohio (1,220)

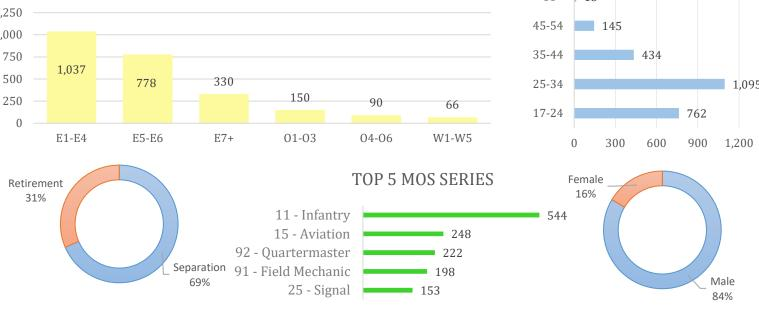


#### Tennessee

#### FY23 Tennessee

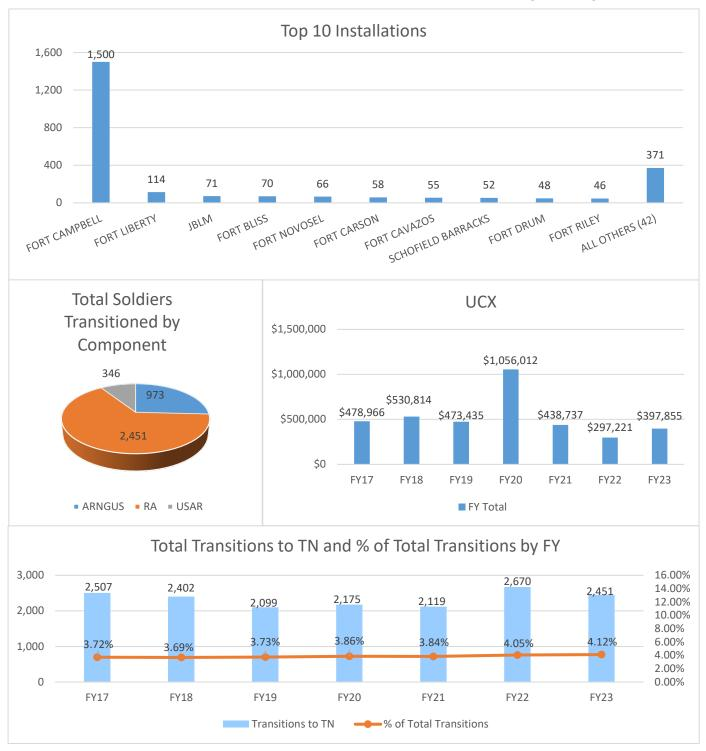
Total Army Records	59,535	
Total Soldiers Entered in TN	1,836	
Total from TN staying in TN	723	Loss of 1,113 Tennesseans
Total Soldiers Transitioned to TN	2,451	Gain of 1,728 non-Tennesseans





53

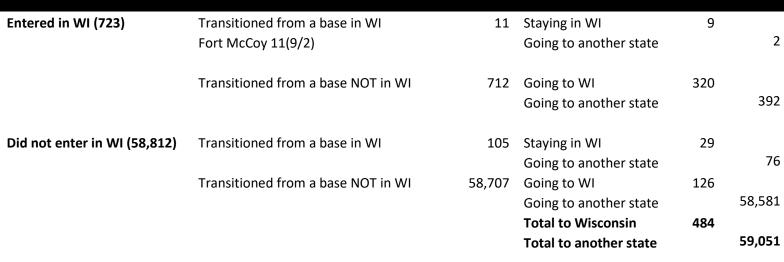
# Information on Soldiers Transitioned to Tennessee (2,451)



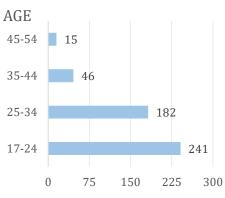
#### Wisconsin

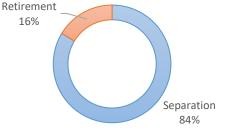
#### **FY23 Wisconsin**

Total Army Records	59,535	
Total Soldiers Entered in WI	723	
Total from WI staying in WI	329	Loss of 394 Wisconsins
Total Soldiers Transitioned to WI	484	Gain of 155 non-Wisconsins

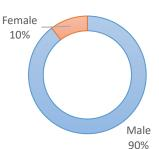






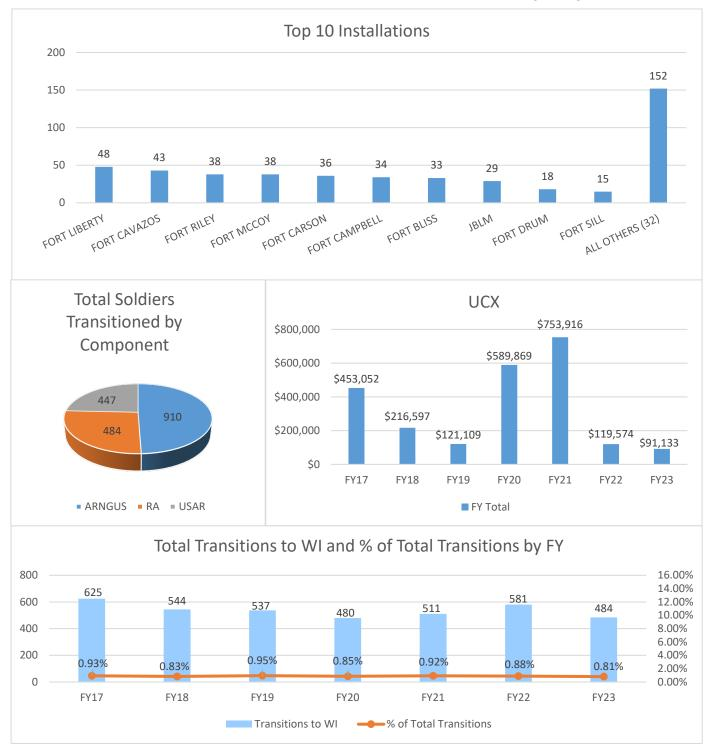






115

# Information on Soldiers Transitioned to Wisconsin (484)



# **Northeast Region**

Northeast Director LTC Raymond Willson Northeast Deputy Director MSG Colin Cry



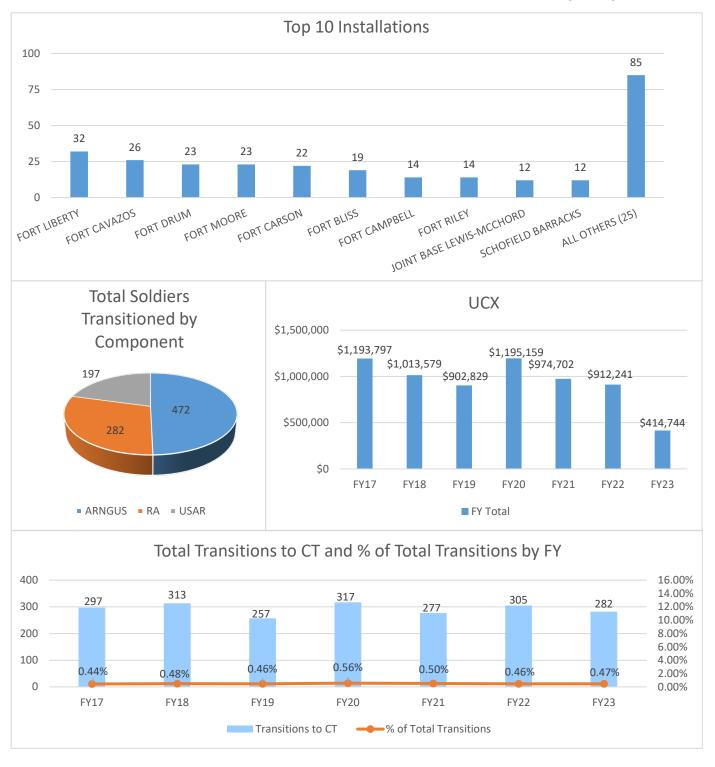
# PAGE INTENTIONALLY LEFT BLANK

### Connecticut

				59,53 3 1	0	Loss of 18 Connecticuters	s	
Total Soldi	ers Transition	ed to CT		28	2	Connecticuters		
Entered in	CT (30)		Transitioned from N/A	n a base in CT	0	Staying in CT Going to another state	0	0
			Transitioned fron	n a base NOT in CT	30	Going to CT Going to another state	12	18
Did not en	iter in CT (59,	505)	Transitioned fron	n a base in CT	0	Staying in CT Going to another state	0	0
			Transitioned fron	n a base NOT in CT	59,505	Going to CT Going to another state	270	59,235
						Total to Connecticut Total to another state	282	59,253
IN 150 —	NFORMATION	I ON SOLD	PIERS TRANSITION	IED TO CONNECT	ICUT (282)	AGE 45-54 2 35-44 25		
100 — 50 —	141	93				25-34		135
			8	34	6	17-24		120
0 —	E1-E4	E5-E6	E7+	01-03	04-06	0 50	100	150
Retiremen 12%		Separation 88%	91 Mech	antry rmor anics Signal	OS SERIE  29 23 17 17	.)	male .2%	Male 88%

59

# Information on Soldiers Transitioned to Connecticut (282)



60

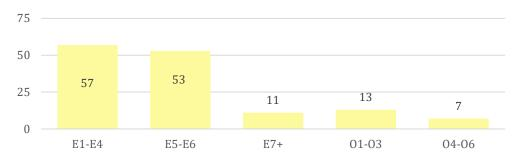
### Maine

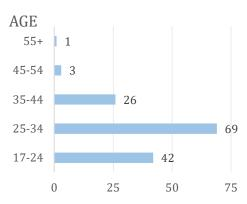
<b>FY23</b>	Maine

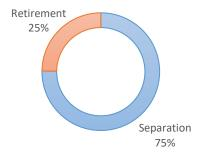
Total Army Records	59,535	
Total Soldiers Entered in ME	375	
Total from ME Staying in ME	96	Loss of 279 Mainers
Total Soldiers Transitioned to ME	141	Gain of 45 non-Mainers

Entered in ME (375)	Transitioned from a base in ME N/A	0	Staying in ME Going to another state	0	0
	Transitioned from a base NOT in ME	375	Going to ME Going to another state	96	279
Did not enter in ME (59,160)	Transitioned from a base in ME	0	Staying in ME Going to another state	0	0
	Transitioned from a base NOT in ME	59,160	Going to ME	45	
			Going to another state		59,115
			Total to Maine	141	
			Total to another state		59,394

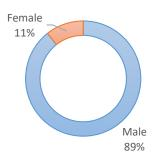
#### INFORMATION ON SOLDIERS TRANSITIONED TO MAINE (141)





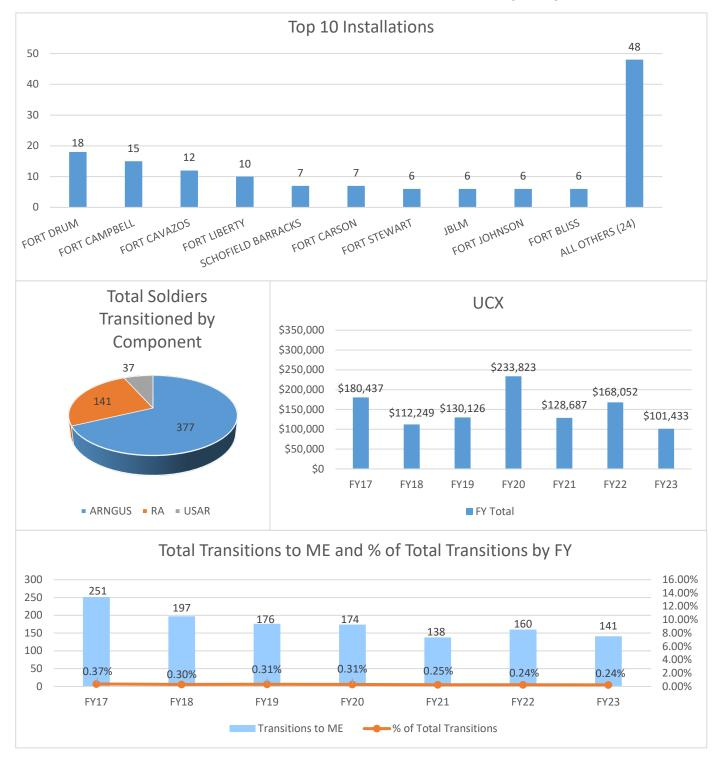






61

# Information on Soldiers Transitioned to Maine (141)

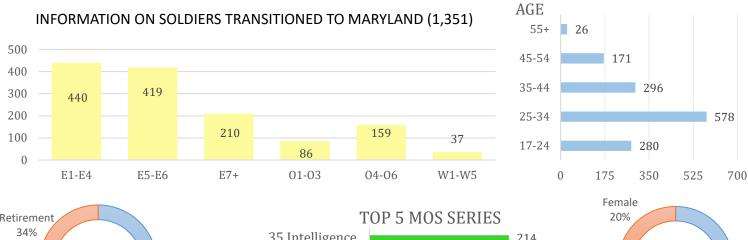


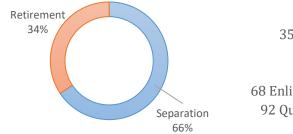
# Maryland

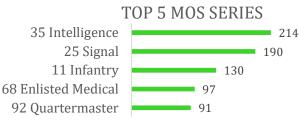
FY23	Marvland	

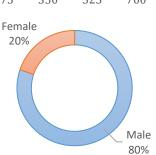
Total Army Records	59,535	
Total Soldiers Entered in MD	1,482	
Total from MD Staying in MD	503	Loss of 979 Marylanders
Total Soldiers Transitioned to MD	1,351	Gain of 848 non-Marylanders

Transitioned from a base in M Fort Meade 52(43/9) Walter Reed 22(16/6) Fort Detrick 7(5/2) Aberdeen Proving Grounds 3(		•		67	17
	Transitioned from a base NOT in MD	1,398	Going to MD Going to another state	436	962
Did not enter in MD (58,053)	Transitioned from a base in MD	899	Staying in MD Going to another state	477	422
	Transitioned from a base NOT in MD	57,154	Going to MD Going to another state Total to Maryland Total to another state	371 <b>1,351</b>	56,783 <b>58,184</b>



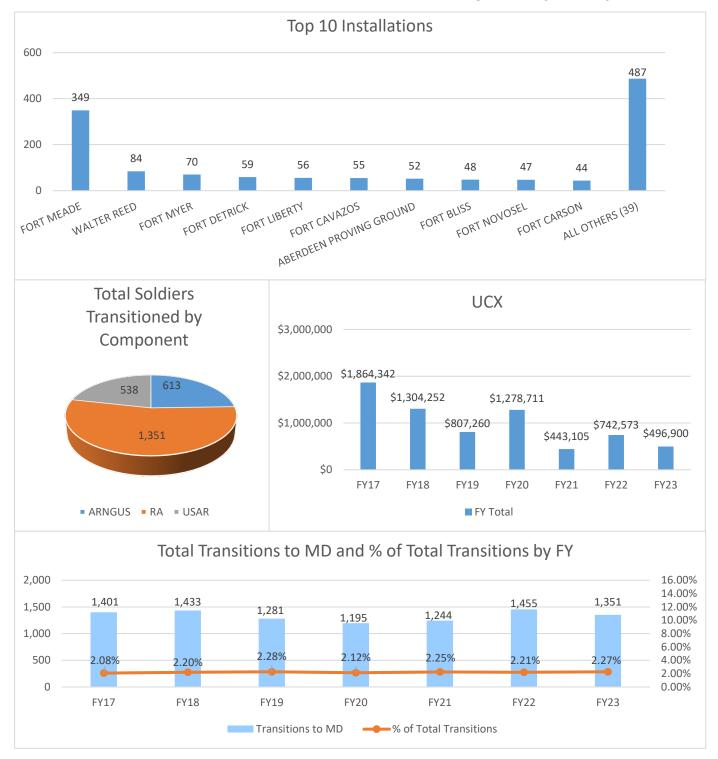






63

# Information on Soldiers Transitioned to Maryland (1,351)



### Massachusetts

FY23	Massachusetts
Total	Army Records

Total Soldiers Entered in MA

Total from MA Staying in MA Total Soldiers Transitioned to MA	30: 50'		Loss of 731 Massachusettsans Gain of 206 non-Massachusettsans		
Entered in MA (1,032)	Transitioned from a base in MA		) Staying in MA		
	N/A		Going to another state		0
	Transitioned from a base NOT in MA	1,032	Going to MA	301	
			Going to another state		731

59,535

1,032

Did not enter in MA (58,053)

Transitioned from a base in MA

O

Going to another state

O

Transitioned from a base NOT in MA

58,503

Going to MA

206

Going to another state

58,297

Going to another state 58,297

Total to Massachusetts 507

Total to another state 59,028

200 — 248 100 — 248

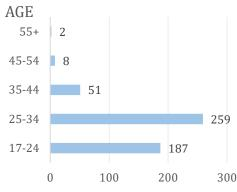
23

E7+

INFORMATION ON SOLDIERS TRANSITIONED TO MASSACHUSETTS (507)

89

01-03



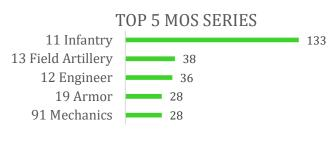


E1-E4

0

128

E5-E6

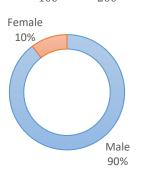


18

04-06

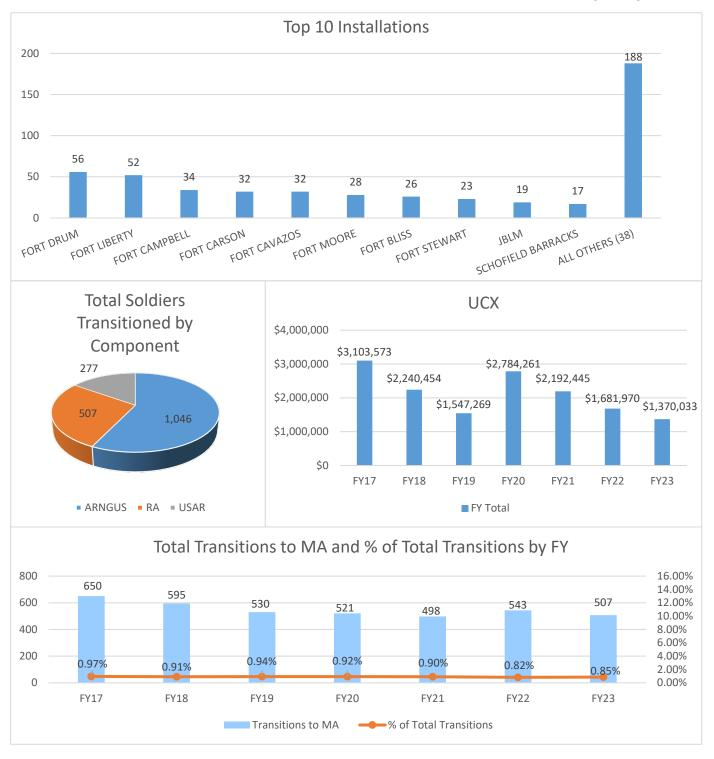
1

W1-W5



65

# Information on Soldiers Transitioned to Massachusetts (507)



# New Hampshire

**Total Soldiers Transitioned to NH** 

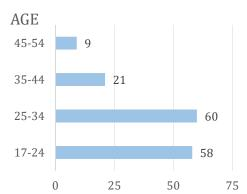
FY23 New Hampshire	
Total Army Records	59,535
Total Soldiers Entered in NH	22
Total from NH Staying in NH	9

Loss of 13 New Hampshirites
Gain of 139 non-New Hampshirites

Entered in NH (22)	Transitioned from a base in NH	0	Staying in NH	0	
	NA		Going to another state		0
	Transitioned from a base NOT in NH	22	Going to NH	9	
			Going to another state		13
Did not enter in NH (59,513)	Transitioned from a base in NH	0	Staying in NH	0	
			Going to another state		0
	Transitioned from a base NOT in NH	59,513	Going to NH	139	
			Going to another state		59,374
			Total to New Hampshire	148	
			Total to another state		59,387

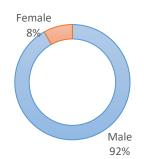
148





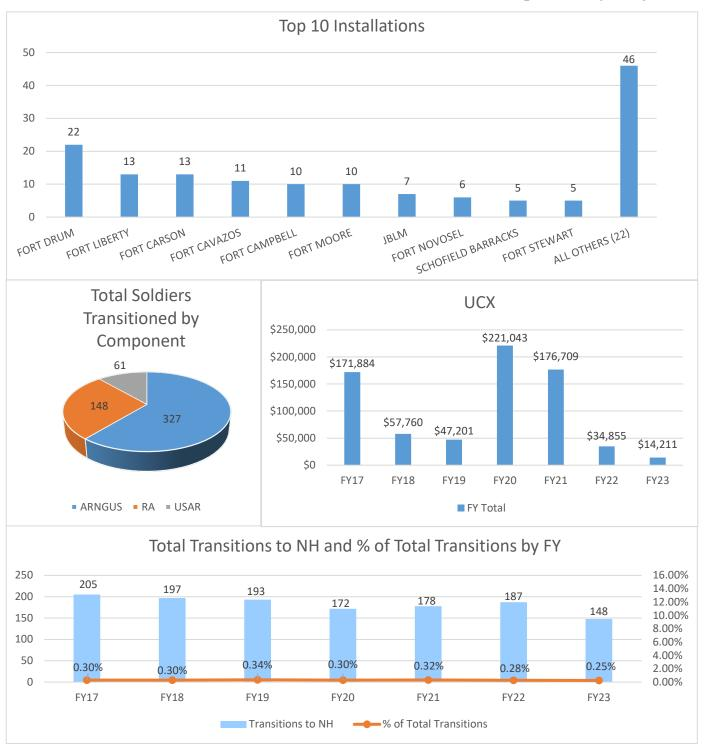






67

# Information on Soldiers Transitioned to New Hampshire (148)



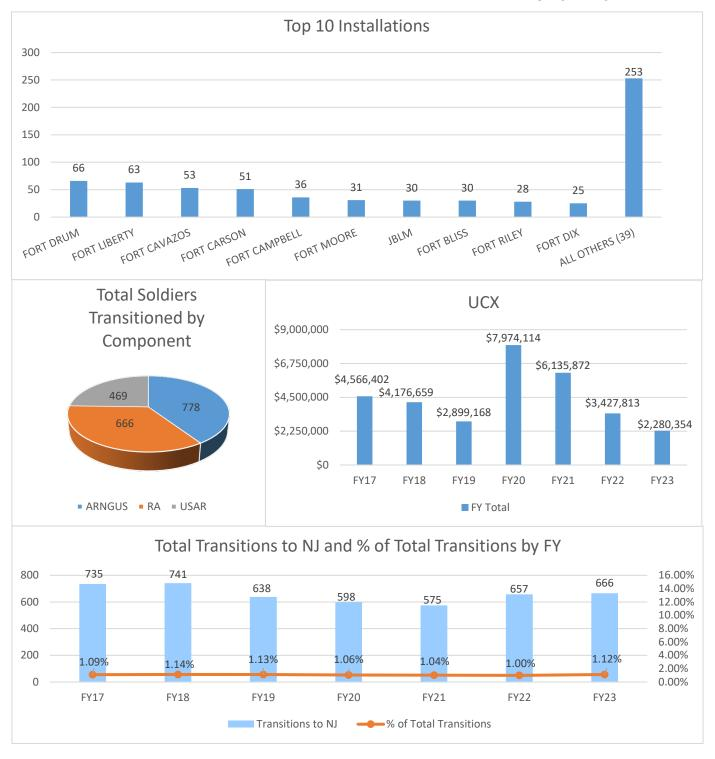
# New Jersey

FY23 New Jersey Total Army Recor Total Soldiers Ent Total from NJ Star Total Soldiers Tra  Entered in NJ (86	ds ered in NJ ying in NJ nsitioned to NJ	Transitio	59,535 869 287 666 Transitioned from a base in NJ 1								
		Fort Dix 1(1/0)  Transitioned from a base NOT in NJ 868					her stat	286	0 5 582		
Did not enter in NJ (58,666)  Transitioned from a base in NJ 69  Transitioned from a base NOT in NJ 58,597					Staying Going t Going t Going t Total to	o anot o NJ o anot o New	Jersey	355 e <b>666</b>	45 5 58,242		
INFORM 400 ———————————————————————————————————	1ATION ON SC	LDIERS TRAN	ISITIONED	TO NEW JER	SEY (666)	AGE 55+ 45-54	2				
200 — 347 100 —	191	44	66			25-34 17-24		70	239	337	
0 E1-E4	E5-E6	E7+	01-03	13 04-06	5 W1-W5	1/ 21	0	100	200 300	400	
Retirement 16%	Separation	13 Fi	11 Infantry artermaster eld Artillery 91 Mechanic nsportation	45		146		Female 14%		Male	

69

86%

# Information on Soldiers Transitioned to New Jersey (666)



### New York

FY23 New Y Total Army I Total Soldie Total from N Total Soldie	Records rs Entered i NY Staying i	n NY			59,535 3,920 1,227 1,764		Loss of 2,69 Gain of 537					
Entered in NY (3,920)					Staying in N Going to an	224	1	28				
			Transitione	d from a base I	NOT in NY	3,568	Going to NY Going to an		tate	1,003	2,5	65
Did not ente	er in NY (55	,615)	Transitione	d from a base i	n NY	2,073	Staying in N			325		
			Transitione				Going to an Going to NY	Going to another state Going to NY			1,7	48
							Going to an Total to Ne		tate	1,764	53,3	30
							Total to and	_	ate	_,,,,,,,,,,,,,,,,,,,,,,,,,,,,,,,,,,,,,,	57,7	71
INF	ORMATION	I ON SOLE	DIERS TRANS	SITIONED TO N	NEW YORK	(1,764)	AGE 55+	7				
1,000 —							45-54	74				
750 —	936						35-44		256			
500 —	730	402					25-34				797	
250 — 0 —		482	147	128	54	17	17-24			630	)	
Ü	E1-E4	E5-E6	E7+	01-03	04-06	W1-W5		0 2	250 5	00 750	0 1,	000
Retiremen 21%	nt			11 Infantr Quartermaste 91 Mechanic 3 Field Artiller	y r s	IOS SERI 176 145 121	ES <b>-</b> 386	F	emale 15%			

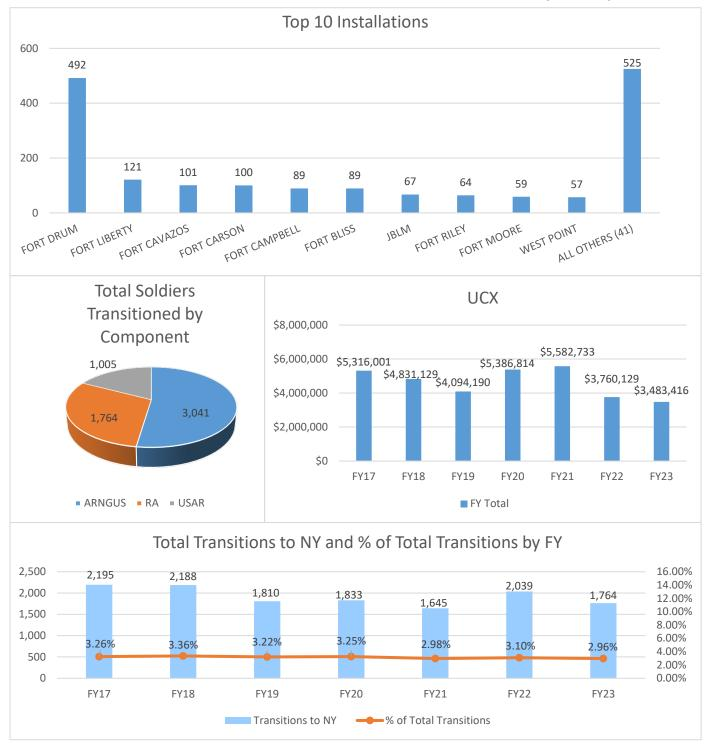
71

The above table and charts contain data extracted from the annual TRANSPROC report and is filtered to show Active Component Soldiers receiving either an Honorable or an Other than Honorable General Discharge. Some of the data in the above charts contain blank fields and may not reflect the total number of Soldiers transitioned to the state.

25 Signal

Separation

### Information on Soldiers Transitioned to New York (1,764)



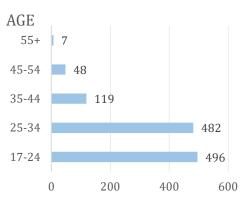
### Pennsylvania

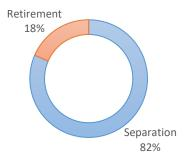
EV23	Don	ncvh	/ania

Total Army Records	59,535	
Total Soldiers Entered in PA	1,258	
Total from PA Staying in PA	549	Loss of 709 Pennsylvanians
Total Soldiers Transitioned to PA	1,152	Gain of 603 non-Pennsylvanians

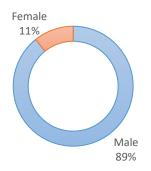
Entered in PA (1,258)	Transitioned from a base in PA	12	Staying in PA	11	
	Carlisle Barracks 12(11/1)		Going to another state		1
	Transitioned from a base NOT in PA	1,246	Going to PA	538	
			Going to another state		708
Did not enter in PA (58,277)	Transitioned from a base in PA	49	Staying in PA	28	
			Going to another state		21
	Transitioned from a base NOT in PA	58,228	Going to PA	575	
			Going to another state		57,653
			Total to Pennsylvania	1,152	
			Total to another state		58,383



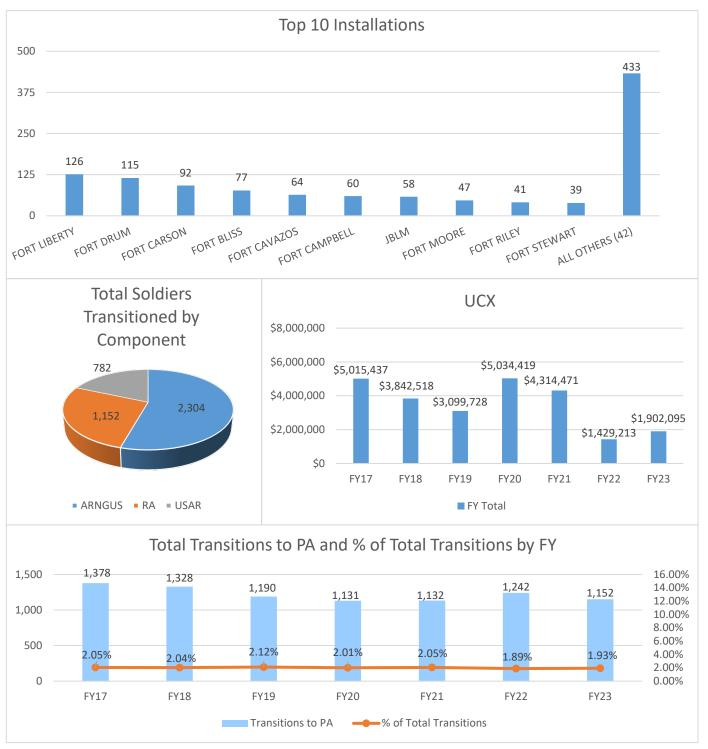








### Information on Soldiers Transitioned to Pennsylvania (1,152)

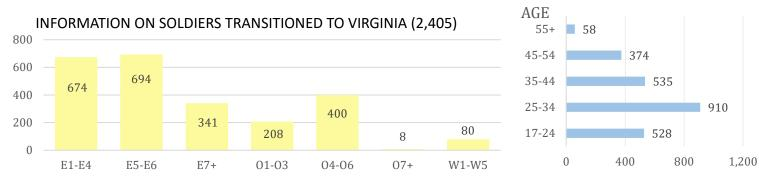



### Virginia

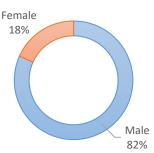
FY23	Vir	gınıa	

Total Army Records	59,535	
Total Soldiers Entered in VA	1,560	
Total from VA Staying in VA	631	Loss of 929 Virginians
Total Soldiers Transitioned to VA	2,405	Gain of 1,774 non-Virginians

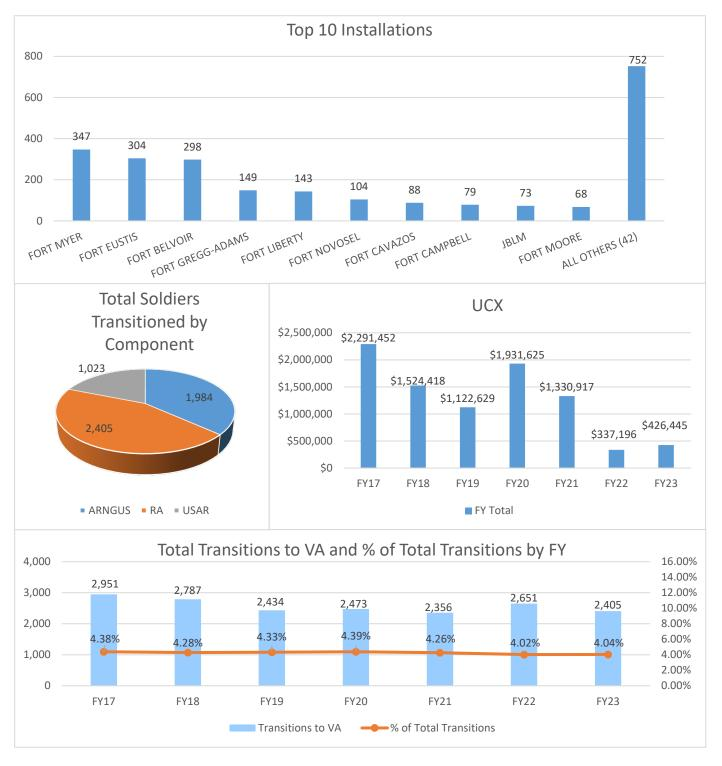
Entered in VA (1,560)	Transitioned from a base in VA	152	Staying in VA	126	
	Fort Eustis 49(41/8)		Going to another state		26
	Fort Belvoir 40(35/5)				
	Fort Myer 40(32/8)				
	Fort Gregg-Adams 23(18/5)				
	Transitioned from a base NOT in VA	1,408	Going to VA	505	
			Going to another state		903
Did not enter in VA (57,975)	Transitioned from a base in VA	2,107	Staying in VA	972	
			Going to another state		1,135
	Transitioned from a base NOT in VA	55,868	Going to VA	802	
			Going to another state		55,066
			Total to Virginia	2,405	
			Total to another state		57,130







### Information on Soldiers Transitioned to Virginia (2,405)

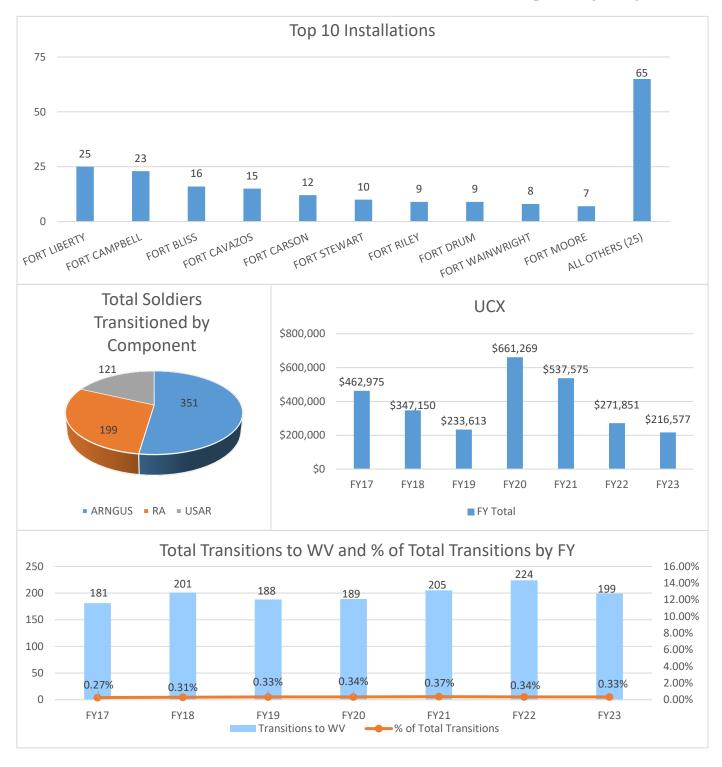


Separation

## West Virginia

Total from Total Soldi	Records ers Entered WV Staying ers Transitio				59,535 358 73 199		Loss of 2 Gain of 1	.26 non-	_		
Entered in	WV (358)		Transitione N/A	d from a bas	se in WV	0	Staying in Going to		r state	0	0
			Transitione	d from a bas	se NOT in WV	358	Going to		r state	73	285
Did not en	ter in WV (	59,177)	Transition	ed from a ba	se in WV	0	Staying in		t.t.	0	0
			Transition	ed from a ba	se NOT in WV	59,177	<u> </u>			126	0
							Going to	West Vi	rginia	199	59,051
							Total to	another	state		59,336
	FORMATIO	N ON SOLD	ERS TRANSI	TIONED TO	WEST VIRGIN	IA (199)	AGE 55+	3			
125 — 100 —							45-54	7			
75 —	113						35-44	13			
50 — 25 —		52					25-34			73	
0 —	F1 F1		9	12	9	4	17-24			103	
	E1-E4	E5-E6	E7+	01-03	04-06	W1-W5		0	50	100	150
Retire	ement			11 Infant	TOP 5 MO	S SERIES			Female 10%		
			13	11 Infant 91 Mechani 19 Armo 68 Medic Field Artille	cs or 1		5:	<b>Z</b>			

### Information on Soldiers Transitioned to West Virginia (199)



# FY22 SOUTH

# **Southern Region**

Southern Director LTC Joshua Ginn Southern Deputy Director MSG Christopher Nastari



# **FY22 SOUTH**

# PAGE INTENTIONALLY LEFT BLANK

#### Alabama

Total Soldiers Entered in AL

E\/00			i	
FY23	Δ	ıaı	ทล	ma

**Total Army Records** 

Total from AL staying in AL	8	Loss of 1,696 Alabamans			
Total Soldiers Transitioned to AL	otal Soldiers Transitioned to AL 1,628		8 Gain of 920 non-Alabama		
Entered in AL (2,404)	Transitioned from a base in AL	181	Staying in AL	117	
	Fort Novosel 167(104/63)		Going to another state		64
	Redstone Arsenal 14(13/1)				
	Transitioned from a base NOT in Al	2,223	Going to AL	591	
		,	Going to another state		1,632

59,535

2,404

Did not enter in AL (57,131) Transitioned from a base in AL 2,213 Staying in AL 404

Going to another state

Transitioned from a base NOT in AL 54,918 Going to AL 516

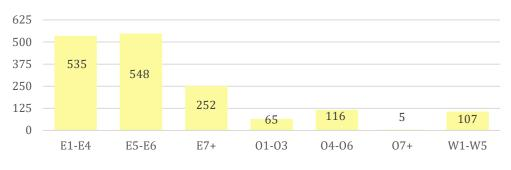
Going to another state

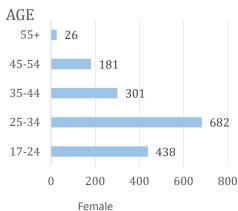
Total to Alabama 1,628
Total to another state 57,907

1,809

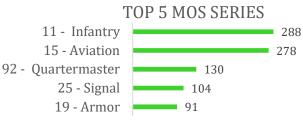
54,402

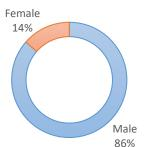
#### INFORMATION ON SOLDIERS TRANSITIONED TO ALABAMA (1,628)





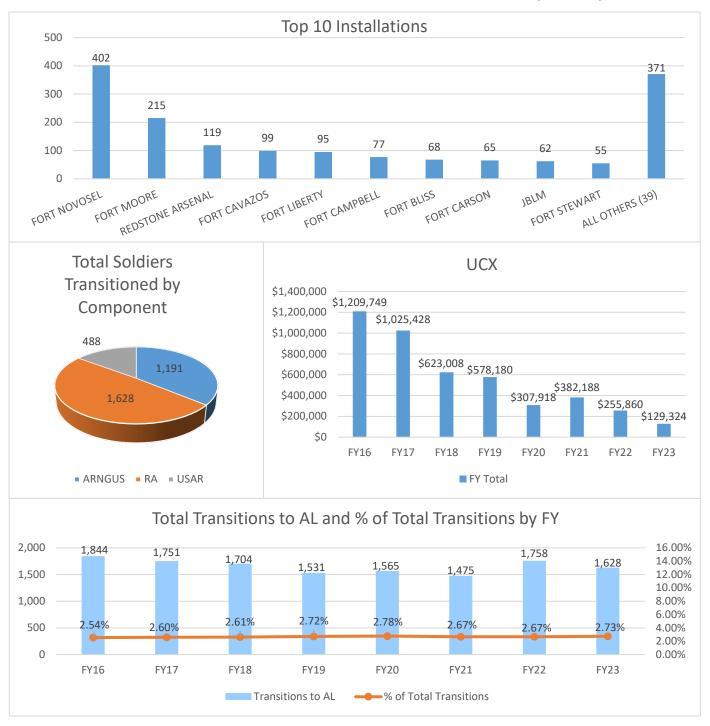






81

### Information on Soldiers Transitioned to Alabama (1,628)

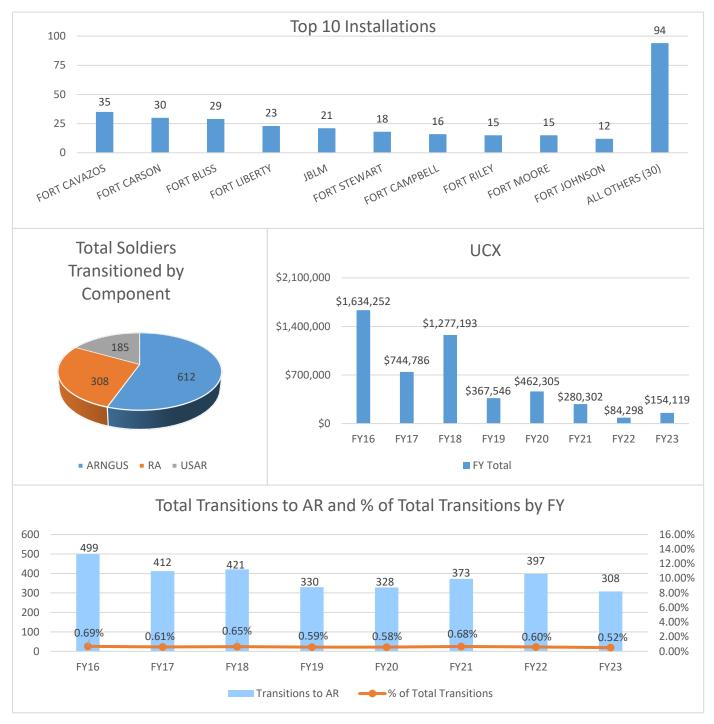


### Arkansas

Tot Tot Tot	al from AR		R			59,535 387 173 308	7 3	Loss of 214 Ar Gain of 135 no		ns	
Ent	tered in AR	(387)		Transitioned N/A	d from a bas	e in AR	0	Staying in AR Going to anoth	ner state	0	0
				Transitioned	d from a bas	e NOT in AR	387	Going to AR Going to anoth	ner state	173	214
Dic	l not enter	in AR (59,14	18)	Transitioned Transitioned			0 59,148	Going to another state		0 135 <b>308</b>	0 59,013 <b>59,227</b>
200 150 100 50	NFORMATI	ON ON SOI	LDIERS -	TRANSITION	ED TO ARK	ANSAS (308	3	AGE 55+ 2 45-54 1 35-44 25-34 17-24	0 39		113
0	E1-E4 Retirement 19%		E7+	01-03 91 - Fi 13 - F	04-06 11 - Infantr 19 - Armo eld Mechani 'ield Artiller 15 - Aviatio	TOP 5 M	32 30 26 23	S 66	50 Female 8%	100	150 Male 92%

83

### Information on Soldiers Transitioned to Arkansas (308)

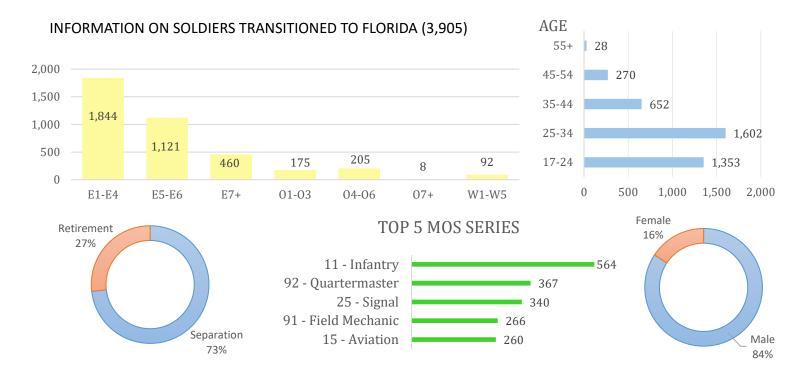


#### Florida

EV23	FI	orida

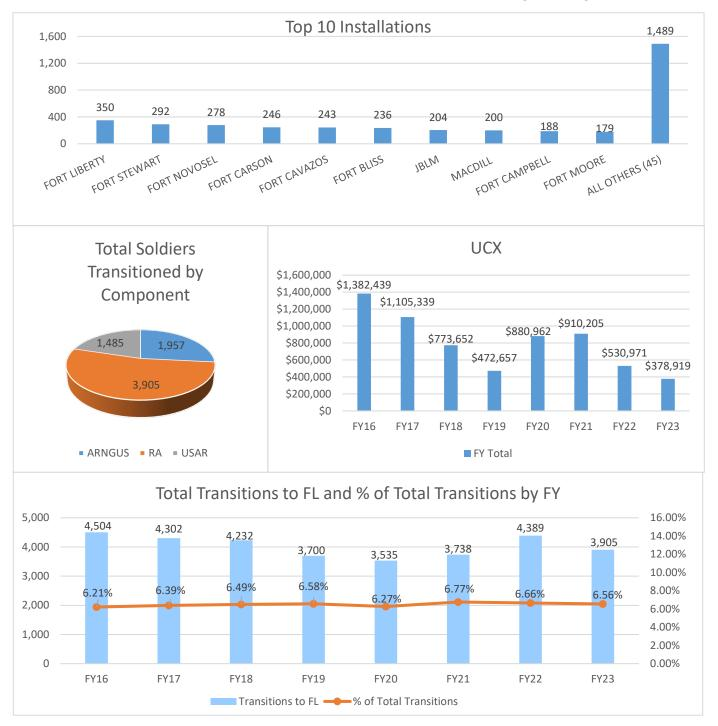
Total Army Records	59,535	
Total Soldiers Entered in FL	4,733	
Total from FL staying in FL	2,286	Loss of 2,447 Floridians
Total Soldiers Transitioned to FL	3,905	Gain of 1,619 non-Floridians

Entered in FL (4,733)	Transitioned from a base in FL	47	Staying in FL	42	
	MacDill, AFB 47(42/5)		Going to another state		5
	Transitioned from a base NOT in FL	4,686	Going to FL	2,244	
			Going to another state		2,442
Did not enter in FL (54,802)	Transitioned from a base in FL	206	Staying in FL	158	
			Going to another state		48
	Transitioned from a base NOT in FL	54,596	Going to FL	1,461	
			Going to another state		53,135
			Total to Florida	3,905	
			Total to another state		55,630



85

### Information on Soldiers Transitioned to Florida (3,905)

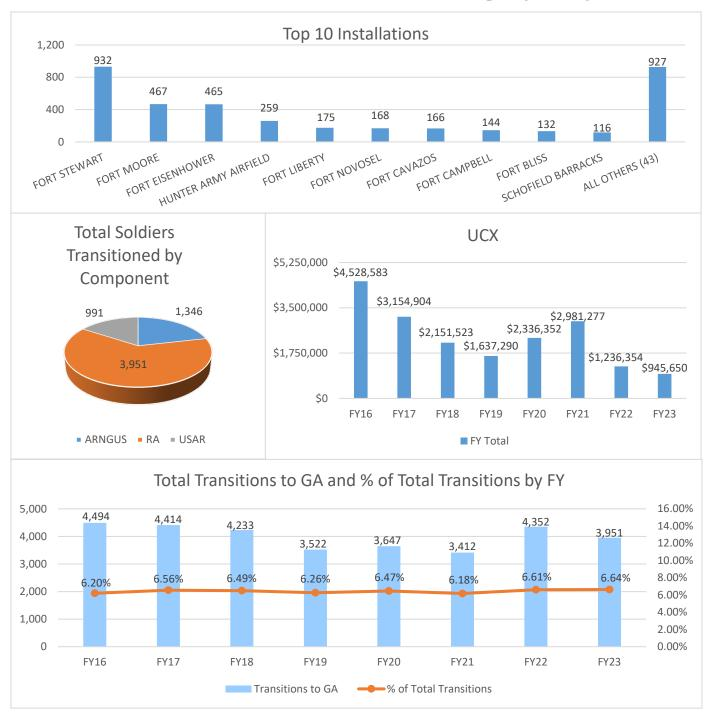


# Georgia

Total fron	ny Record liers Ento n GA sta	ds ered in GA ying in GA nsitioned to	o GA			59,535 3,297 1,224 3,951	,	Loss of 2,073 Georgians Gain of 2,727 non-Georg		
Entered i	n GA (3,	297)	Fo Fo	ransitioned fort Moore 19 ort Eisenhov ort Stewart 1 unter Army	96(111/85) ver 69(58/3 184(146/38	) 11) 3)	502	Staying in GA Going to another state	357	145
			Tr	ansitioned t	from a base	e NOT in GA	2,795	Going to GA Going to another state	867	1,928
Did not e	nter in G	6A (56,238)		ransitioned f		e in GA e NOT in GA	5,456 50,782	Staying in GA Going to another state Going to GA Going to another state Total to Georgia Total to another state	1,766 961 <b>3,951</b>	3,690 49,821 <b>55,584</b>
INFC 1,600 -	ORMATIO	ON ON SOI	LDIERS TR	ANSITIONE	ED TO GEC	ORGIA (3,95	1)	AGE 55+ 40		
1,200 - 800 - 400 -	1,516	1,232	606	256	198	3	140	45-54 287 35-44 25-34	1,055	1,722
0 —	E1-E4	E5-E6	E7+	01-03	04-06	07+	W1-W5	0 500 1.	.000 1.500	0 2.000
Retiremen 34%	t	Separ 66		92 - Quart 25 91 - Field	- Infantry ermaster 5 - Signal	OP 5 MOS	314 310	553 Female 21% 443 438		Male 79%

87

### Information on Soldiers Transitioned to Georgia (3,951)



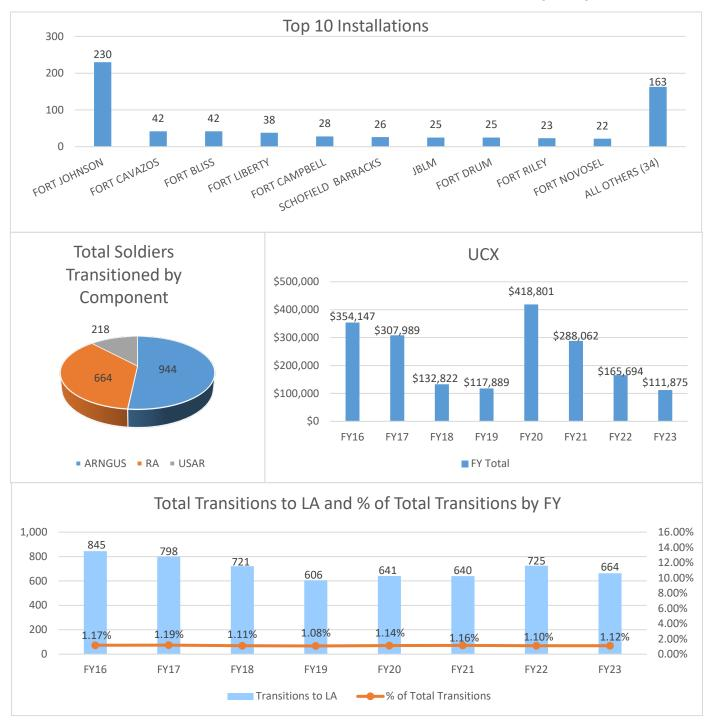
76%

#### Louisiana

#### FY23 Louisiana **Total Army Records** 59,535 Total Soldiers Entered in LA 1,236 Total from LA staying in LA 399 Loss of 837 Louisianians Total Soldiers Transitioned to LA 664 Gain of 265 non-Louisianians Entered in LA (1,236) Transitioned from a base in LA Staying in LA 56 Fort Johnson 84(56/28) Going to another state 28 Transitioned from a base NOT in LA 1,152 Going to LA 343 Going to another state 809 Did not enter in LA (58,299) Transitioned from a base in LA 1,069 Staying in LA 174 Going to another state 895 Transitioned from a base NOT in LA 91 57,230 Going to LA Going to another state 57,139 **Total to Louisiana** 664 Total to another state 58,871 **AGE** INFORMATION ON SOLDIERS TRANSITIONED TO LOUISIANA (664) 55+ 400 45-54 36 300 35-44 100 351 200 25-34 245 91 170 100 27 14 11 17-24 277 0 0 100 200 300 E1-E4 E5-E6 E7+ 01-03 04-06 W1-W5 Female Retirement **TOP 5 MOS SERIES** 17% 24% 11 - Infantry 130 92 - Quartermaster 91 - Field Mechanic **5**3 25 - Signal 45 68 - Enlisted Medical Male 83% Separation

89

### Information on Soldiers Transitioned to Louisiana (664)



### Mississippi

		_						•
F١	12	3	IVI	IS	SI	SS	aı	рi

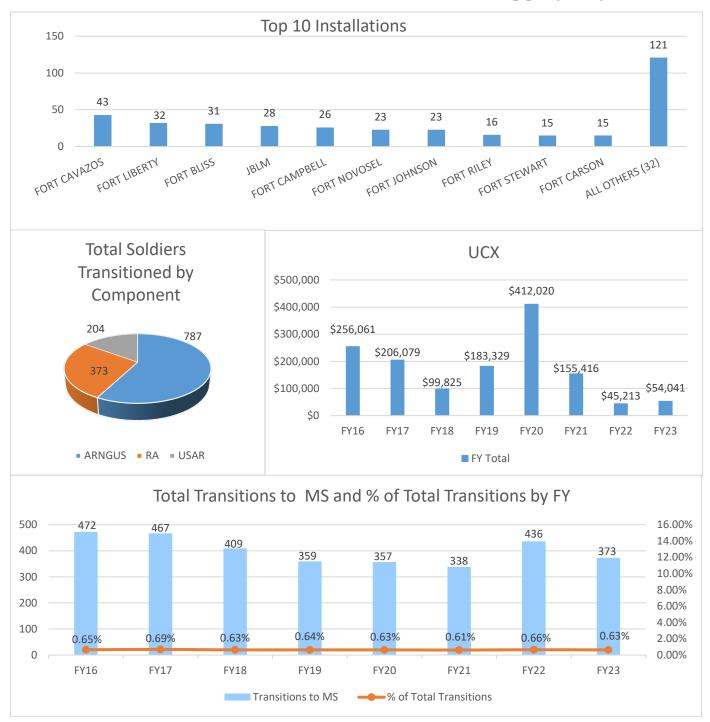
Total Army Records	59,535	
Total Soldiers Entered in MS	315	
Total from MS staying in MS	158	Loss of 157 Mississippians
Total Soldiers Transitioned to MS	373	Gain of 215 non-Mississippians

Entered in MS (315)	Transitioned from a base in MS N/A	0	Staying in MS Going to another state	0	0
	Transitioned from a base NOT in MS	315	Going to MS Going to another state	158	157
Did not enter in MS (59,220)	Transitioned from a base in MS	0	Staying in MS Going to another state	0	0
	Transitioned from a base NOT in MS	59,220	Going to MS Going to another state	215	59,005
			Total to Mississippi Total to another state	373	59,162

#### INFORMATION ON SOLDIERS TRANSITIONED TO MISSISSIPPI (373) **AGE** 55+ 1 300 45-54 200 35-44 232 25-34 136 100 86 31 17-24 180 13 2 0 E1-E4 E5-E6 E7+ 01-03 04-06 W1-W5 75 150 225 Retirement Female 18% **TOP 5 MOS SERIES** 14% 11 - Infantry 76 92 - Quartermaster 25 - Signal 12 - Engineer Male 91 - Field Mechanic 86% Separation 82%

91

### Information on Soldiers Transitioned to Mississippi (373)



#### North Carolina

FY23	<b>North Car</b>	olina
Total	Army Rec	ords

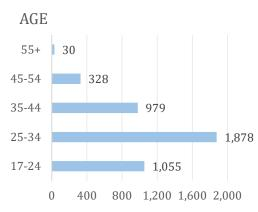
Total Soldiers Entered in NC		2,605			
Total from NC staying in NC		1,400		Loss of 1,205 North Carolini	ans
Total Soldiers Transitioned to NC		4,270		Gain of 2,870 non-North Ca	rolinians
Entered in NC (2,605)	Transitioned from a base in No	C 5	45	Staying in NC	470
	Fort Liberty 545(470/75)			Going to another state	

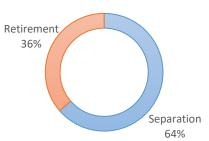
59,535

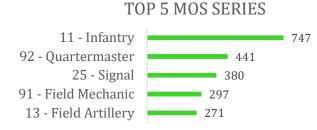
75 Transitioned from a base NOT in NC 2,060 Going to NC 930 Going to another state 1,130 Did not enter in NC (56,930) Transitioned from a base in NC 5,500 Staying in NC 2,196 Going to another state 3,304 Transitioned from a base NOT in NC 674 51,430 Going to NC Going to another state 50,756 **Total to North Carolina** 4,270 Total to another state 55,265

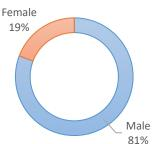
#### INFORMATION ON SOLDIERS TRANSITIONED TO NORTH CAROLINA (4,270)



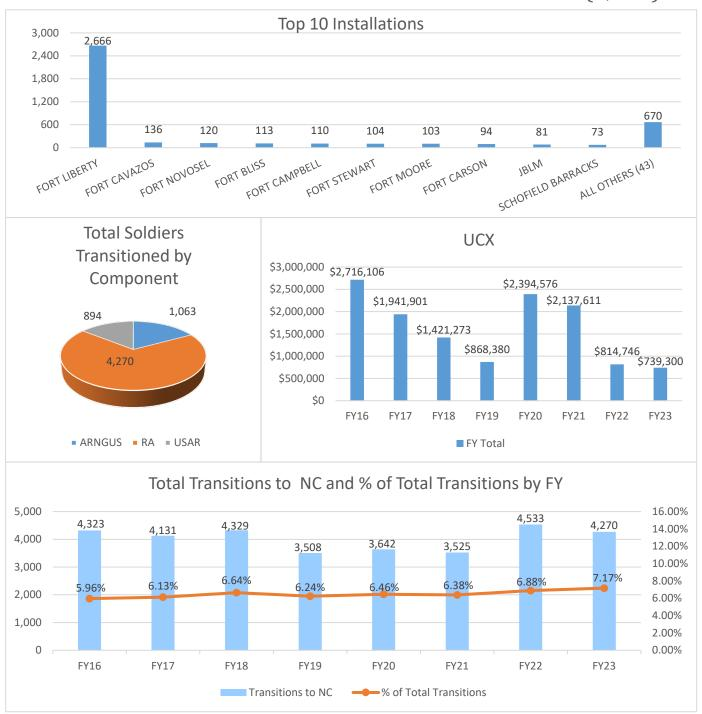








# Information on Soldiers Transitioned to North Carolina (4,270)



### Oklahoma

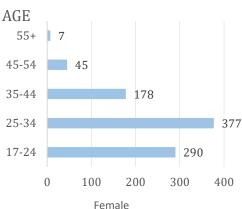
FY23	Ωk	lah	oma

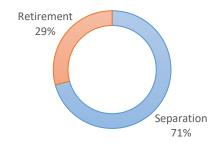
Total Army Records	59,535	
Total Soldiers Entered in OK	1,017	
Total from OK staying in OK	372	Loss of 645 Oklahomans
Total Soldiers Transitioned to OK	897	Gain of 525 non-Oklahomans

**Entered in OK (1,017)** Transitioned from a base in OK Staying in OK 48 Fort Sill 77(48/29) Going to another state 29 Transitioned from a base NOT in OK 940 Going to OK 324 Going to another state 616 Did not enter in OK (58,518) Transitioned from a base in OK 1,126 Staying in OK 314 Going to another state 812 Transitioned from a base NOT in OK 57,392 Going to OK 211 Going to another state 57,181 **Total to Oklahoma** 897 Total to another state 58,638

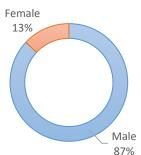
#### 400 300 389 162 200 260 100 45 22 19 0 E1-E4 E5-E6 E7+ 01-03 04-06 W1-W5

INFORMATION ON SOLDIERS TRANSITIONED TO OKLAHOMA (897)



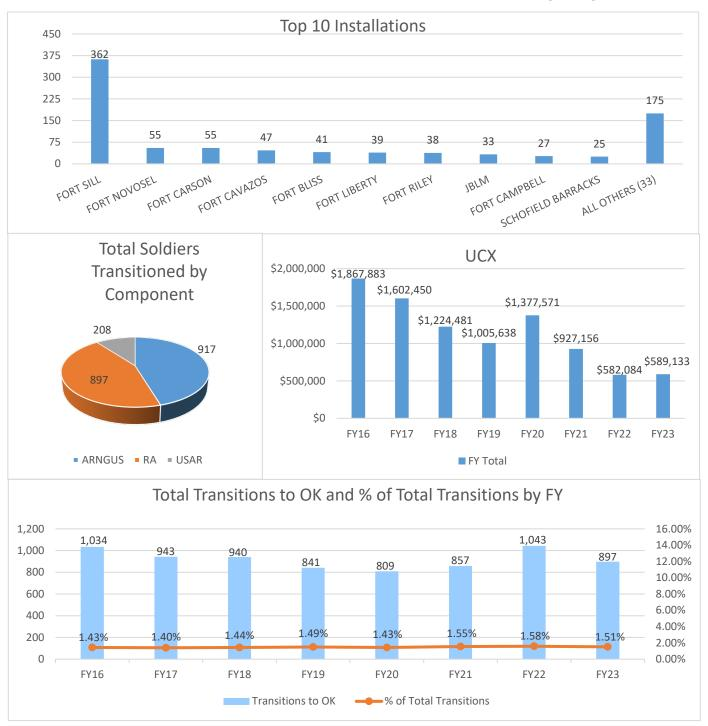






95

### Information on Soldiers Transitioned to Oklahoma (897)



#### South Carolina

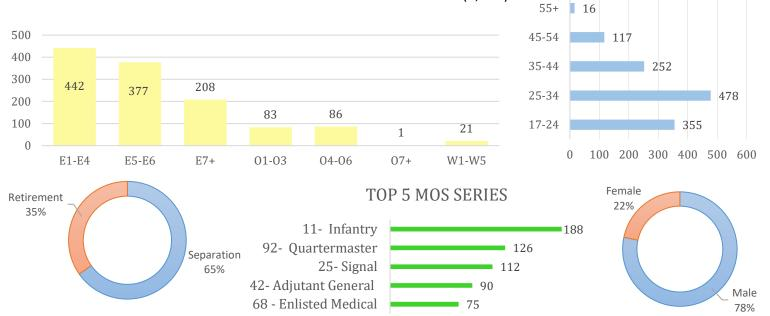
	$\mathbf{r}$	c		Caro	1:
- 4	/ 5	7(1)	11 F	t arn	una.

Total Army Records	59,535	
Total Soldiers Entered in SC	1,435	
Total from SC staying in SC	554	Loss of 881 South Carolinians
Total Soldiers Transitioned to SC	1,218	Gain of 664 non-South Carolinians

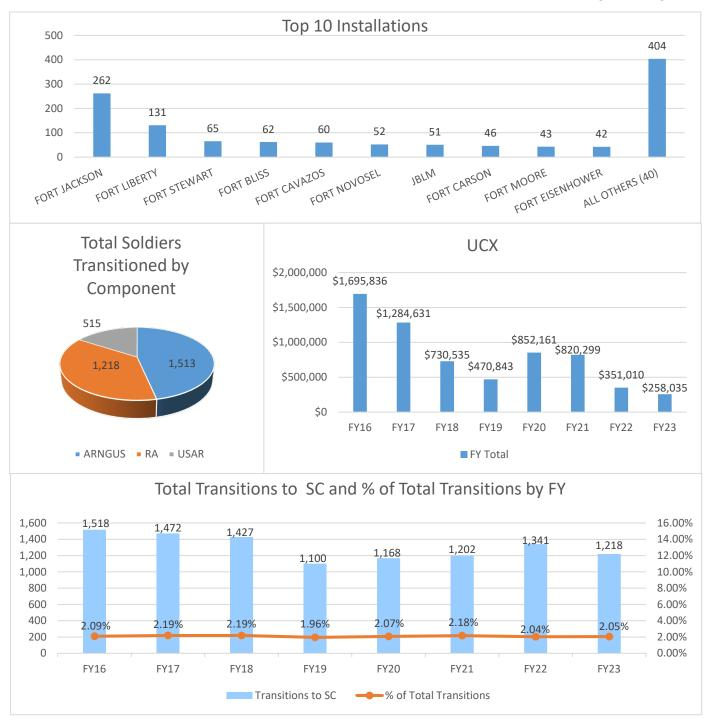
Entered in SC (1,435)	Transitioned from a base in SC	46	Staying in SC	38	
	Fort Jackson 46(38/8)		Going to another state		8
	Transitioned from a base NOT in SC	1,389	Going to SC	516	
			Going to another state		873
Did not enter in SC (58,100)	Transitioned from a base in SC	446	Staying in SC	224	
			Going to another state		222
	Transitioned from a base NOT in SC	57,654	Going to SC	440	
			Going to another state		57,214
			<b>Total to South Carolina</b>	1,218	
			Total to another state		58,317

**AGE** 

#### INFORMATION ON SOLDIERS TRANSITIONED TO SOUTH CAROLINA (1,218)



# Information on Soldiers Transitioned to South Carolina (1,218)

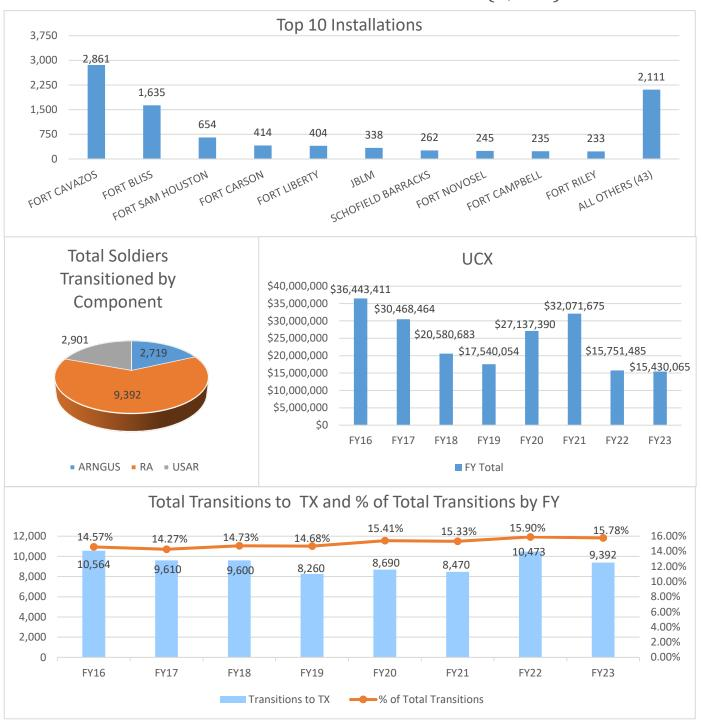


### **Texas**

FY23 Texas Total Army Records Total Soldiers Entered in TX Total from TX staying in TX Total Soldiers Transitioned to TX				59,535 6,325 4,308 9,392				Loss of 2,017 Texans Gain of 5,084 non-Texans			
Entered in TX (6,325)  Did not enter in TX (53,210)				Transitioned from a base in TX Fort Cavazos 1,034(960/74) Fort Bliss 627(559/68) Fort Sam Houston 201(184/17)				Staying in TX 1,703 Going to another state 159			159
				Transitioned from a base NOT in TX			4,463	Going to TX 2,605 Going to another state		1,858	
				Transitioned from a base in TX  Transitioned from a base NOT in TX			8,706 44,504	Staying in TX Going to another state Going to TX Going to another state Total to Texas Total to another state		3,447 1,637 <b>9,392</b>	5,259 42,867 <b>50,143</b>
5,000 —	NFORMA	TION ON S	SOLDIEI	RS TRANSITIO	ONED TO 1	ΓΕΧΑS (9,39	2)	AGE 55+   9	6 637		
4,000 — 3,000 —								35-44		,720	
2,000 —	4,159	2,871	1,270	460	400			25-34			3,878
1,000 — 0 —	P4 P4	DE DC	D.F.	468	429	7	188	17-24	1 200		.061
Retirem 30%		E5-E6  Separ		92 - Quar 91 - Field 68 - Enliste	- Infantry termaster Mechanic	07+ OP 5 MOS S	W1-W5 SERIES  90 857 808 712		1,200 2 Female 19%	2,400 3,0	Male 81%

99

# Information on Soldiers Transitioned to Texas (9,392)



### Contact/ Company Information

Joseph Prestigiacomo Sr. Research Analyst Tanya Wright

Research Analyst

U.S. Army Soldier for Life 251 18th Street South, Arlington, VA 22202 Tel (703) 545-2637

Email: usarmysoldierforlife@army.mil

https://soldierforlife.army.mil/Transitioned-Soldier-Analytics





last updated: 12/13/2023